

ANNUAL 2017 REPORT

Annual Report for Funds Under Management of MCB-Arif Habib Savings and Investments Limited

ALHAMRA ISLAMIC INCOME FUND (Formerly MCB Islamic Income Fund)

CONTENTS

1.	Fund's Information	573
2.	Report of the Directors of the Management Company	574
3.	Report of the Fund Manager	584
4.	Trustee Report to the Unit Holders	586
5.	Report of the Shariah Advisory Board	587
6.	Statement of Compliance with the Code of Corporate Governance	588
7.	Review Report to the Unit Holders on the Statement of Compliance with the Best Practices of the Code of Corporate Governance	590
8.	Independent Auditor's Report to the Unit Holders	591
9.	Statement of Assets and Liabilities	592
10.	Income Statement	593
11.	Statement of Other Comprehensive Income	594
12.	Distribution Statement	595
13.	Statement of Movement in Unit Holder's Fund	596
14.	Cash Flow Statement	597
15.	Notes to and Forming Part of the Financial Statements	598
16.	Pattern of Holding as per Requirement of Code of Corporate Governance	620
17.	Pattern of Units Holding by Size	621
18.	Performance Table	622

FUND'S INFORMATION

Management Company MCB-Arif Habib Savings & Investments Limited

24th Floor, Centre Point, Off Shaheed-e-Millat Expressway

Near K.P.T. Interchange, Karachi.

Board of Directors Mian Mohammad Mansha Chairman

Mr. Nasim Beg Vice Chairman

Mr. Muhammad Saqib Saleem Chief Executive Officer

Dr. Syed Salman Ali Shah
Director
Mr. Haroun Rashid
Director
Mr. Ahmed Jahangir
Director
Mr. Samad A. Habib
Director
Mr. Mirza Qamar Beg
Director

Audit Committee Mr. Haroun Rashid Chairman

Mr. Ahmed Jahangir Member
Mr. Mirza Qamar Beg Member
Mr. Nasim Beg Member

 Human Resource &
 Dr. Syed Salman Ali Shah
 Chairman

 Remuneration Committee
 Mr. Nasim Beg
 Member

Mr. Haroun Rashid Member
Mr. Ahmed Jahangir Member
Mr. Muhammad Saqib Saleem Member

Chief Executive Officer Mr. Muhammad Saqib Saleem

Chief Finanacial Officer & Company Secretary

Mr. Abdul Basit

Trustee Central Depositary Company of Pakistan Ltd.

CDC House, 99-B, Block 'B' S.M.C.H.S Main Shahra-e-Faisal Karachi-74400.

Bankers MCB Bank Limited

Habib Bank Limited United Bank Limited Meezan Bank Limited

Dubai Islamic Bank Pakistan Limited

Askari Bank Limited Bank Al-Habib Limited Bank Islami Pakistan Limited NRSP Micro Finance Bank Limited Al Baraka Bank Pakistan Limited

Allied Bank Limited

Auditors A.F. Ferguson & Co.

Chartered Accountants

(A Member Firm of PWC Network)

State Life Building 1-C I.I. Chundrigar Road, Karachi.

Legal Advisor Bawaney & Partners

3rd & 4th Floor, 68 C, Lane 13, Bukhari Commercial Area

Phase VI, D.H.A., Karachi

Transfer Agent MCB-Arif Habib Savings & Investments Limited

24th Floor, Centre Point, Off Shaheed-e-Millat Expressway

Near K.P.T. Interchange, Karachi.

Rating AM2++ Asset Manager Rating Assigned by PACRA

Dear Investor,

On behalf of the Board of Directors, I am pleased to present **Alhamra Islamic Income Fund** (Formerly: MCB Islamic Income Fund) accounts review for the year ended June 30, 2017.

ECONOMY AND MONEY MARKET OVERVIEW

Pakistan's economy achieved its decade high growth of 5.28% in FY17 which though missed the target of 5.7% but still reflects progressive movement from stabilization phase to growth trajectory. Agriculture sector remained the main stay, posting a growth of 3.50% compared to a modest of 0.26% a year back. This was well supported by Services with 6% YoY growth. On the industrial front, large scale manufacturing sector recorded growth of 5.7% for 11MFY17 with major contribution coming from consumer, construction and power segment. Auto sector recorded double digits growth as demand continued to grow and new models were introduced by local OEMs. CPEC related and other infrastructure investment continued to provide boom to construction related industries including steel and cement.

On the external front, a 17.7% rise in imports and 1.4% drop in exports widened the trade deficit to USD 26.9 billion in FY17 compared to USD 19.3 billion a year back. Major contribution in imports came from Petroleum products, which posted an increase of 21% to USD 10.6 billion, followed by Food (15% YoY rise) and Machinery (10% YoY rise). Increase in oil prices, LNG imports to fill the natural gas deficit, fast growing demand of consumer products and capital goods import for various projects guided the import bill to USD 48.5 billion in FY17.

Remittance marginally declined during FY17 to USD 19.30 billion, ~3.08% lower than last year, where major reasons can be attributed to employment situation in Middle East and slower than expected global recovery.

The above two factors (declining remittance and rising CA deficit) have started to put pressure on FX reserves, wiping out ~USD 1.72 billion since July 1, 2016 to end the year at USD 21.368 billion.

Despite a 19% YoY increase in average Arab Light prices, CPI remained subdued, posting a 4.15% YoY rise in FY17. This was mainly on account of benign growth in Food, transportation and house rent.

The government managed to contain the fiscal deficit at 4.2%, moderately higher than the set target of 3.8%. Total expenditure and total revenue both advanced by 12%YoY while fiscal balance hiked by 11%YoY. The government has set a fiscal deficit target of 4.1% in FY18.

Along with CA deficit, another point of concern is rising fiscal deficit and public and private debt to finance these increasing gaps. Pakistan's total debt stood at ~PKR 23.95 trillion (till March, 2017) reflecting an increase of ~PKR 2.33 trillion over a year.

State Bank of Pakistan in its latest monetary policy review for next two months maintained the policy rate at 5.75% for the seventh consecutive time. The policy committee remains positive based on future expected inflows due to CPEC and other projects which have kept the rupee relatively stable during the year. Ongoing political uncertainty also temporarily reflected in currency markets where on a single day, a temporary relaxation from SBP turned into a sharp depreciation of near 4% which however recovered in the following days as Finance Minister clarified and expressed the firm resolve to fight any speculative movement.

BOP deficits have caused Net Foreign Asset of the banking system to shrink from PKR 1.0 trillion at the end of FY16 to PKR 601 billion only at the end of FY17. M2 growth remains elevated (+13.7% Y/Y) owing to the government running large budget deficits, which has also led to Net Domestic Asset of the banking system to grow by 18.3% YoY. The government relied on SBP for funding with borrowings of PKR 908 billion leaving local banks with substantial liquidity. In second half of FY17, Yield Curve has remained flat; whereas liquidity was adequately managed by SBP.

Shariah Instruments market remained thinly supplied as State Bank of Pakistan conducted a sole Ijara Sukuk auction in FY17 based on fixed rate rental arrangement offering yields of 5.24% and borrowing PKR 71 billion against the maturing Ijara Sukuk of PKR 50 billion evidencing a scarcity of avenues for Islamic investments.

FUND PERFORMANCE

During the period under review, the fund generated an annualized return of 6.49% as against its benchmark return of 3.31%.

During the period, the fund had been increasing its exposure in GoP Ijarah Sukuk, which stood at 27.4% at period-end. The fund was 14.9% invested in Corporate Sukuks while most of the remaining exposure was in Cash & Certificate of Musharakah.

The Net Assets of the Fund as at June 30, 2017 stood at Rs. 1,981 million as compared to Rs. 968 million as at June 30, 2016 registering an increase of 104.65%.

The Net Asset Value (NAV) per unit as at June 30, 2017 was Rs. 101.0756 as compared to opening NAV of Rs. 100.6677 per unit as at June 30, 2016 registering an increase of Rs. 0.4079 per unit.

FUTURE OUTLOOK

The windfall gains that emerged in past couple of years had been a byproduct of subdued oil prices, which painted a rosy picture on external account, CPI, discount rate and even fiscal account in terms of less burden is terms of subsidies. Though international commodity outlook still appear bearish but rising current account deficit is posing a challenging scenario going ahead.

The trade imbalance of USD 27 billion in FY17 could deteriorate further with machinery imports under CPEC and several local capital projects are expected to lead the import bill. Exports on the other hand, are expected to remain under pressure given muted response of government towards the rebates under the textile package and government's resilience to support Pakistani rupee through foreign exchange reserves. With widening trade deficit and little help from remittances, we expect next year current account deficit to reach near USD 15 billion (~4% of GDP) still far from what we have seen in our last balance of payment crisis, which dragged CAD to ~USD 14 billion (8% of GDP) back in 2008. However widening CAD coupled with interest repayment may create a financing need of USD 18-19bn in FY18, which points towards strong possibility of PKR depreciation.

The Consumer Price Index (CPI) is expected to remain well anchored in FY18. We expect inflation to average around 4.5% in FY18. Currency devaluation and commodity prices though pose risk to estimates, low CPI reading next year is expected to prevent need for near term significant monetary tightening.

Low interest rate environment coupled with support from CPEC related projects, government's GDP target of 6% does not look too lofty, if external account shock and political destabilization does not derail the growth.

The equity market is set to take its cue from the outcome of Panama issue. With almost 13% fall from its peak, the market appears to have incorporated the risk of change in the PM house, however disintegration of PML(N) in aftermath of court judgment and disqualification of Finance Minister could further dent the short term market sentiments, as it would hint a hung parliament in the next election.

Themes of currency depreciation, interest rate rise and economic growth are expected to set the investment tone in the coming fiscal year. Sectors positively linked with currency weakness are expected to garner lime light namely, Commercial Banks, Exploration & Production and Power sector. Select growth plays in Power, Steel, Construction and Consumer space are also expected to add positive contributions to market performance.

We expect fundamentals to reign in over the political noise in the coming months given our market is trading at PER of 9x (a ~30% discount to the Emerging Markets), creating room for re-rating. In addition, low interest rates scenario is also keeping fixed income returns subdued, which is further attracting the liquidity in the equity market. The KSE-100 Index currently trades at an equity risk premium of ~3% and provides a dividend yield of ~5.5%.

Corporate Governance

The Fund is committed to implement the highest standards of corporate governance. With three (3) independent Directors on the Board, as governing body of the Management Company the Board is accountable to the unit holders for good corporate governance. Management is continuing to comply with the provisions of best practices set out in the code of corporate governance particularly with regard to independence of non-executive directors. The fund remains committed to conduct business in line with listing regulations of Pakistan Stock Exchange, which clearly defined the role and responsibilities of Board of Directors and Management. The following specific statements are being given to comply with the requirements of the Code of Corporate Governance:

- a. Financial statements present fairly its state of affairs, the results of operations, cash flows and changes in equity.
- b. Proper books of accounts of the Fund have been maintained.
- c. Appropriate accounting policies have been consistently applied in the preparation of financial statements and accounting estimates are based on reasonable and prudent judgment.
- d. International Financial Reporting Standards, as applicable in Pakistan, provisions of the Non Banking Finance Companies (Establishment & Regulations) Rules, 2003, Non Banking Finance Companies and Notified Entities Regulations, 2008, requirements of the respective Trust Deeds and directives issued by the Securities & Exchange Commission of Pakistan have been followed in the preparation of financial statements.
- e. The system of internal control is sound in design and has been effectively implemented and monitored with ongoing efforts to improve it further.
- f. There are no doubts what so ever upon the Fund's ability to continue as going concern.
- g. There has been no material departure from the best practices of Corporate Governance, as detailed in the listing regulations.
- h. Key financial data as required by the Code of Corporate Governance has been summarized in the financial statements.
- i. Outstanding statutory payments on account of taxes, duties, levies and charges, if any have been fully disclosed in the financial statements.
- j. The statement as to the value of investments of provident/gratuity and pension fund is not applicable on the Fund but applies to the Management Company; hence no disclosure has been made in the Directors' Report.
- k. All the directors have completed the Directors Training Programe course or are exempt from attending training course due to sufficient working experience.
- 1. The detailed pattern of unit holding, as required by NBFC Regulations and the Code of Corporate Governance are enclosed.

m. The details of attendance of Board of Directors meeting is disclosed in financial statements. Below is the details of committee meetings held during the year ended June 30, 2017:

1. Meeting of the Audit Committee.

During the year, six (6) meetings of the Audit Committee were held. The attendance of each participant is as follows:

			Number of meetings			
S. No.	S. No. Name of Persons Number of meetings held		Attendance required	Attended	Leave granted	
1	Mr. Haroun Rashid	6	6	3	3	
2	Mr. Samad A. Habib	6	4	3	1	
3	Mr. Ahmed Jahangir	6	6	6	-	
4	Mr. Nasim Beg	6	6	6	-	
5	Mirza Qamar Beg	6	2	2	-	

2. Meeting of the Human Resource and Remuneration Committee.

During the year, four (4) meetings of the Human Resource and Remuneration Committee were held. The attendance of each participant is as follows:

			Number of meetings			
S. No.	Name of Persons	Number of meetings	Attendance required	Attended	Leave granted	
1	Dr. Syed Salman Shah	4	4	4	-	
2	Mr. Nasim Beg	4	4	4	-	
3	Mr. Ahmed Jahangir	4	4	4	-	
4	Mr. Haroun Rashid	4	4	3	1	
5	Mr. Muhammad Saqib Saleem	4	4	4	-	

n. The trades in the Units of the Fund were carried out during the year by Directors, Chief Executive Officer, Chief Operating Officer, Chief Financial Officer, Company Secretary, and Chief Internal Auditor of the Management Company and their spouses and minor children.

			Investment	Redemption	Dividend Distribution
S. No.	Name	Designation	(Number of Units)	
1	Muhammad Saqib Saleem	Chief Executive Officer	30,356	30.,356	-
2	Muhammad Asif Mehdi Rizvi	Chief Operating Officer	96,448.85	81,488.76	-
3	Abdul Basit	Chief Financial Officer and Company Secretary	-	-	-
4	Fahad Sultan	Chief Internal Auditor	-	-	-

External Auditors

The fund's external auditors, **A.F.Ferguson & Co. Chartered Accountants**, have expressed their willingness to continue as the fund auditors for the ensuing year ending June 30, 2018. The audit committee of the Board has recommended reappointment of **A.F.Ferguson & Co. Chartered Accountants** as auditors of the fund for the year ending June 30, 2018.

ACKNOWLEDGMENT

The Board is thankful to the Fund's valued investors, the Securities and Exchange Commission of Pakistan and the Trustees of the Fund for their continued cooperation and support. The Directors also appreciate the efforts put in by the management team.

On behalf of Directors,

Muhammad Saqib Saleem Chief Executive Officer

Karachi: August 4, 2017

Nasim Beg

Director / Vice Chairman

ڈائر یکٹرزر پورٹ

خارجی آڈیٹرز

فنڈ کے خارجی آڈیٹرز 'اے ایف فرگون اینڈ کمپنی چارٹرڈ اکا ونٹنٹس' نے 30 جون 2018ء کوختم ہونے والے اگلے سال کے لئے فنڈ کے آڈیٹرز کے طور پرکام جاری رکھنے کے لئے رضامندی ظاہر کی ہے۔ بورڈ کی آڈٹ کمپنٹی نے 30 جون 2018ء کوختم ہونے والے سال کے لئے 'ارنسٹ اینڈ ینگ فورڈ رہوڈ زچارٹرڈ اکا ونٹنٹس' کی فنڈ کے آڈیٹرز کے طور پردوبارہ تقرری کی سفارش کی ہے۔

اظهاريشكر

بورڈ آف ڈائر کیٹرز فنڈ کے گراں قدرسر مایہ کاروں، سیکیورٹیز اینڈ ایجینج کمیشن آف پاکستان اور فنڈ کے Trustees کی مسلسل معاونت اور پشت پناہی کے لئے شکر گزار ہے۔علاوہ ازیں، ڈائر کیٹرزمینجمنٹ ٹیم کی کوششوں کو بھی خراج تحسین پیش کرتے ہیں۔

من جانب ڈائر یکٹرز،

M. Jan Jah.

محمدثا قب سليم چيف ايگزيکڻو آفيسر

04 اگست 2017ء

ڈائر یکٹرزر پورٹ

آ ڈٹ کمیٹی کی میٹنگ دورانِسالآ ڈٹ کمیٹی کی چیھ (06) میٹنگز منعقد ہوئیں۔شرکاء کی حاضری درج ذیل ہے:

میٹنگز کی تعداد				
منظورشده رخصت	حاضري	مطلوبه حاضري	منعقده میثنگز کی تعداد	نام
3	3	6	6	1. جناب ہارون رشید
1	3	4	6	2. جناب صدار عبيب
-	6	6	6	3. جناب احمد جهانگیر
-	6	6	6	4. جناب سیم بیگ
-	2	2	6	5. مرزاقمربیگ

ہیومن ریسورس اینڈ رمیونریشن کمپیٹی کی میٹنگ

۔ دورانِ سال ہیومن ریسورس اینڈرمیونریش سمیٹی کی جار (04) میٹنگز منعقد ہوئیں۔شرکاء کی حاضری درج ذیل ہے:

میٹنگزی تعداد]
منظورشده رخصت	حاضري	مطلوبه حاضري	منعقده میثنگز کی تعداد	نام
-	4	4	4	1. جناب سيّد سلمان شاه
-	4	4	4	2. جناب میگ
-	4	4	4	3. جناب احمد جهانگیر
1	3	4	4	4. جناب ہارون رشید
-	4	4	4	5. جناب محمد ثاقب مليم

n. دورانِ سال مینجمنٹ کمپنی کے ڈائر کیٹرز، چیف ایگزیکٹوآ فیسر، چیف آپریٹنگ آفیسر، چیف فنانشل آفیسر، کمپنی سیکرٹری اور چیف انٹزل آڈیٹر اوران کے شوہر اکی ہوی اور نابالغ بچوں نے فنڈ کے نوٹس کی خریدوفر وخت کی۔

				7 00	
ڈ یو پڑنڈ کی تقسیم	رڈ ئىمپشن	سرمایهکاری	عهده	نام	نمبرشار
-	30,356	30,356	چىف ا يگزيكٹوآ فيسر	محمد ثا قب سليم	.1
-	81,488.76	96,448.85	چیف آپریٹنگ آفیسر	محدآ صف مهدی رضوی	.2
-	-	-	چیف فنانشل آفیسراور کمپنی سیکرٹری	عبدالباسط	.3
-	-	-	چىفانٹرنل آ ۋىبر	فهدسلطان	.4

رویے کی قدر میں کمی ،انٹریٹ کی شرح میں اضافہ اور معاثی ترقی آئندہ مالی سال میں سر ماریکاری کار جحان طے کرنے والےعوامل ہوں گے۔رویے کے ضعف سے مثبت طور پر منسلک شعبے مثلًا کمرشل بینک،ایکسپلوریشن اینڈیروڈکشن اوربجلی متوقع طور پریشہ سرخیوں میں آ جائیں گے۔علاوہ ازیں، بجلی،اسٹیل،نتمپرات اورصار فی شعبوں میں تر قباتی عمل متوقع طور پر مار کیٹ کی کارکر دگی میں مثبت کر دارا دا کرے گا۔

ہم اُمید کرتے ہیں کہ آنے والے مہینوں میں اُصول سیاسی شور پر غالب ہوں گے، کیونکہ ہماری مارکیٹ PER کے PER برقی ہوئی مارکیٹس کو 30 فیصد ڈسکاؤنٹ ہے) جس سے شرحوں کے دوبارہ تعین کے لئے حالات سازگار ہوں گے۔علاوہ ازیں ،انٹریسٹ کی پست شرحیں مقررہ آمدنی کے منافعوں کو بیت رکھے ہوئے ہیں، جس سے ایکویٹی مارکیٹ کی طرف مزید لیکویٹرٹی مائل ہورہی ہے۔ KSE-100 انڈیکس میں فی الوقت ایکویٹی کے خطرات کے 3 فصد ریمیئم پر تجارت ہورہی ہےاور 5.5 فصد ڈیویڈنڈ فراہم ہوتاہے۔

كار يوريث گورنينس

فنڈ کار پوریٹ گورنینس کے اعلیٰ ترین معیارات نافذ کرنے کے لئے کوشاں ہے۔ بورڈ میں تین(3) خودمختارڈ ائر کیٹرز ہیں،اورمینجمنٹ کمپنی کی گورننگ باڈی کے طور پر بورڈ عمدہ کارپوریٹ گورنینس کے لئے بونٹ ہولڈرز کو جوابدہ ہے۔انظامیہ کارپوریٹ گورنینس کے ضابطہءا خلاق میں متعین کردہ بہترین طریقوں ہے متعلق شقوں'، خاص طور برغیرا گیزیکٹوڈ ائر یکٹرز کی خودمختاری کے حوالے ہے ثق ، کی بدستو تقمیل کررہی ہے۔ فنڈیا کستان اسٹاک ایمیجینج کے لسٹنگ ضوابط کے مطابق کاروبار چلانے پر بدستور کار بندہے جس میں بورڈ آف ڈائر بکٹرز اورا نظامیہ کے کر دار اور ذمہ داریوں کو پالنفضیل واضح کیا گیا ہے۔

ذیل میں کارپوریٹ گورنینس کےضابطہ ءاخلاق کی شرا لَط کی تعیل کے لئے خصوصی نکات ُواضح کیے جارہے ہیں : ·

- a مالیاتی گوشوارے فنڈ کے معاملات کی صورتحال ،اس کی سرگرمیوں کے نتائج ، نقذ کی آمدورفت اورا یکویٹی میں تبدیلیوں کی منصفانہ عکاسی کرتے ہیں۔
 - b. فنڈ کی درُست بکس آ ف اکاؤنٹس تیار کی گئی ہیں۔
 - c مالياتی گوشواروں کی تياري ميں موزوں ا کاؤنٹنگ پاليسيوں کااطلاق کيا گيا ہے اورا کاؤنٹنگ تخمينے معقول اورمخاط اندازوں پرمنی ہیں۔
- d. مالیاتی گوشواروں کی تیاری میں بین الاقوامی مالیاتی ریورٹنگ کے معیارات، جس حد تک ان کا یا کستان میں اطلاق ہوتا ہے، Non- بینکنگ فنانس کمپنیز (اسٹابلشمنٹ اورریکیولیشنز) کے ضوابط، 2003ء، Non بینکنگ فنانس اینڈنوٹیفائیڈانٹٹٹیدزریکیولیشنز، 2008ء، متعلقہ ٹرسٹ Deeds کی شرائط اور سیکیورٹیزاینڈا میسجیج کمیشن آف یا کستان کی جاری کردہ ہدایات کی تعمیل کی گئی ہے۔
 - انٹرنل کنٹرول کا نظام مستحکم خطوط پراستواراور نا فذہبے آوراس کی مؤثر نگرانی کی جاتی ہے،اوراسے مزید بہتر بنانے کی کوششیں جاری ہیں۔
 آئینی کے کاروبار جاری رکھنے کی صلاحیت میں کوئی شبہات نہیں ہیں۔

 - g. اسٹنگ قوانین میں تفصیلاً بیان کردہ کارپوریٹ گورنینس کی بہترین روایات ہے کوئی قابلِ ذکر انحراف نہیں کیا گیا ہے۔
 - h. كار يوريث گورنينس كے ضابطه واخلاق كے مطابق مطلوبه كليدي مالياتی اعداد وشار كاخلاصه مالياتی گوشواروں كے ساتھ ملحق ہے۔
 - i. واجبُ الا داءْ سيسز، ڈیوٹیز مجصولات اور چار جز (اگر کوئی ہیں تو) ملحقہ آ ڈٹ شدہ مالیاتی گوشواروں میں مکمل طور بر ظاہر کیے گئے ہیں۔
- j. یراویڈنٹ فنڈ میں سر مابیکاریوں کی مالیت کےاشیٹمنٹ کا اُطلاق فنڈیز نہیں ہوتا کیکن منجمنٹ کمپنی پر ہوتا ہے، چنانچے مینجمنٹ کمپنی کی ڈائر یکٹرزریورٹ میں اس حوالے سے کوئی معلومات ظاہر نہیں کی گئی ہیں۔
 - k. تمام ڈائز کیٹرز'ڈائز کیٹرزٹریننگ پروگرام' کورس مکمل کرچکے ہیں یا خاطرخواہ تجربے کی بنیاد پراس سے مشتنیٰ ہیں۔
 - این بی ایف سی کے قواعد وضوابط اور کارپیریٹ گورنینس کے ضابطہ ءاخلاق کے تحت مطلوب یونٹ ہولڈنگ کا تفصیلی خاکہ مالیاتی گوشواروں کے ساتھ ملحق ہے۔
- m. بورڈ آف ڈائر کیٹرز کی میٹنگ میں حاضری کی تفصیلات مالیاتی گوشواروں میں ظاہر کی گئی ہیں۔ 30 جون 2017 ، کوختم ہونے والے سال کے دوران ہونے والى كميىنى ميننگزى تفصيلات درج ذيل بين:

ڈائر یکٹرزر پورٹ

آف پاکستان پر انحصار کرتے ہوئے 908 بلئین روپے قرض حاصل کیا جس کے بتیج میں مقامی بینکوں کو خاطر خواہ لِکو یُد ٹی فراہم ہوئی۔ مالی سال 2017ء کی دوسری ششاہی میں پیداواری خم سیدھار ہا، جبکہ اسٹیٹ بینک آف یا کستان نے لِکو یُد ٹی کا انتظام خاطر خواہ حد تک چلایا۔

مارکیٹ میں شریعہ انسٹر ومنٹس کی رسد کمزور رہی کیونکہ اسٹیٹ بینگ آف پاکتان نے مالی سال 2017ء میں مقرر ہ شرح پر بنیٹل کی ترتیب پر بینی صرف ایک اجارہ سکگ نیلامی کا انعقاد کیا جس نے 5.24 فیصد منافع جات پیش کیے اور میچور ہونے والے 50 بلیّن روپے کے اجارہ سکگ کے بالمقابل 71 بلیّن روپے قرض حاصل کیے۔ چنانچہ اسلامی سرمایہ کاری کے مواقع کی قلّت کی نشاندہی ہوئی۔

فنڈ کی کارکردگی

زير جائزهمدت كودوران فندل أيكسال يرمحيط منافع 6.49 فيصدحاصل كيا جبكهاس كامقرره معيار 3.31 فيصد تقار

دورانِ مدّت فندْ حکومتِ پاکستان کے اجارہ سکگ میں سرمایہ کاری میں اضافہ کرتار ہاجواختنامِ مدّت پر 27.4 فیصد تھی۔فند کی سرمایہ کار پوریٹ سکگس میں 14.9 فیصد تھی جبکہ ہاتی سرمایہ کاری کا کثر ھتے نقداور مشار کہ سدر شیف کیٹ میں تھی۔

30 جون 2017ء کوفنڈ کے net اٹا ثہ جات 1,981 ملکن روپے تھے، جو 30 جون 2016ء کو 968 ملکن روپے کے مقابلے میں 104.65 فیصد اضافہ ہے۔

30 جون 2017ء کو net اثاثہ جاتی قدر (NAV) فی یونٹ 101.0756 روپے تھی، جوآ غازِمدّت یعنی 30 جون 2016ء کو 100.6677 روپے فی یونٹ کے مقابلے میں 0.4079 روپے فی یونٹ اضافہ ہے۔

متنقبل كامنظر

گزشتہ چند برسوں میں حاصل ہونے والے خطیر منافع جات تیل کی قیمتوں میں کی کے ثمرات ہیں جس کی بدولت خارجی ا کاؤنٹ، CPI، ڈسکاؤنٹ کی شرح اور نئی کہ مالیاتی ا کاؤنٹ کی بھی صورتحال سبسڈیز کے بوجھ میں کی کے اعتبار سے بہتر ہوئی۔ بین الاقوا می اشیاء کامستقبل ابھی تک ناہموار نظر آتا ہے اور کرنٹ ا کاؤنٹ کے بڑھتے ہوئے خسارے کے باعث مستقبل کی راہیں مشکلات سے پُر نظر آر ہی ہیں۔

مالی سال 2017ء میں 27 بلین ڈالر کا تجارتی خسارہ CPEC کے تحت مشیزی کی درآ مدات کے باعث مزید بڑھ سکتا ہے اور متعدد مقامی کیپیٹل منصوبے درآ مدات کے بل پر غالب ہوں گے۔ دوسری جانب ٹیکٹائل پیکے کے تحت رئیٹس کے حوالے سے حکومت کی خاموثی اور زرِ مبادلہ کے ذخائر کے ذریعے پاکستانی روپے کی معاونت کرنے کے لئے حکومت کی جاعث برآ مدات متوقع طور پر دباؤ میں رہیں گی۔ بڑھتے ہوئے تجارتی خسارے اور ترسیلات زر کی کمز ورصور تحال کی بنیاد پر ہم اگلے سال کرنٹ اکا وَنٹ کے خسارے کو 15 بلین ڈالر (مجموعی مُلکی پیداوار کا 4 فیصد) تک پنچتاد کیورہ ہیں ،جو 2008ء میں ادائیگیوں کے توازن کے بخوان میں پیدا ہونے والے حالات سے اب بھی بہت دورہے ، جب کرنٹ اکا وَنٹ کا خسارہ 14 بلین ڈالر (مجموعی مُلکی پیداوار کا 8 فیصد) تک پہنچ گیا تھا۔ تاہم بڑھتے ہوئے کرنٹ اکا وَنٹ کے خسارے کے ساتھ ساتھ انٹریٹ کی ادائیگی کے باعث مالی سال 2018ء میں 18-18 بلین ڈالر کی مالیت کی فراہمی کی ضرورت پیدا ہوسکتی ہے ، جس کے باعث یا کتانی روپے کی قدر میں کی کا واضح امکان ہے۔

کنزیوم پرائس انڈیکس (CPI) مالی سال 2018ء میں مناسب حد تک قابو میں رہے گا۔ ہمارے اندازے کے مطابق مالی سال 2018ء میں افراطِ زر کا اوسط 4.5 فیصد ہوگا۔ اگر چہروپے کی قدر میں کمی اور اشیاء کی قیمتوں کے باعث تخمینوں کوخطرات لاحق ہیں الیکن توقع ہے کہ اسلے سال CPI کی پیت سطح کے سبب مدّت قریب میں مالیاتی تنگی کی ضرورت نہیں بڑے گی۔

انٹریسٹ کی بیت شرح کے ماحول کے ساتھ ساتھ CPEC سے منسلک منصوبوں کی بنیاد پر حکومت کا مجموعی مُلکی پیداوار کا 6 فیصد ہدف زیادہ بلندنہیں معلوم ہوتا، اگر خارجی اکاؤنٹ کا جھٹکا اور سیاسی عدم استحکام ترقی کی گاڑی کو پٹری سے اُتار نہ دے۔

ا یکویٹی مارکیٹ پانامامئلے کے نتیجی بنیاد پراپناا گلاقدم طے کرنے کے لئے تیار ہے۔ مارکیٹ اپنے عروج سے تقریبًا 13 فیصدز وال کے بعد بظاہر وزیرِ اعظم ہاؤس میں تبدیلی کے خطرے کے حوالے سے احتیاطی تدابیراختیار کر چکی ہے، تاہم عدالتی فیصلے کے نتیجے میں پی ایم ایل (این) کاشیراز ہ بکھرنے اور وزیرِ خزانہ کی نااہلیت سے مخضر المیعاد مارکیٹ کے حالات مزید بگڑ سکتے ہیں کیونکہ بدا گلے انتخابات میں معلّق یارلینٹ کے امکانات کا اشارہ ہوگا۔

ڈائر یکٹرزر پورٹ

عزيزسر ماييكار

بورڈ آف ڈائر کیٹرزی طرف سے الحمراء اسلامک انکم فنڈ (سابقہ: ایم سی بی اسلامک انکم فنڈ) کے 30 جون 2017 ء کو اختیام پذیر ہونے والے سال کے اکا وَنٹس کا جائزہ پیش خدمت ہے۔

معيشت اور بازارِ زركامجموعي جائزه

مالی سال 2017ء میں پاکتان کی معیشت نے 5.28 فیصد ترقی کی جوگز شند دس سالوں میں سب سے زیادہ ترقی ہے۔ اگر چہ 5.7 فیصد کا ہدف حاصل نہ ہو سکا کین اس کے باوجود اسٹیکام کے مرحلے سے ترقی کی بلند شرح کی طرف سفر خوش آئند ہے۔ زرعی شعبہ سب سے آگر ہا جس نے ایک سال قبل 0.26 فیصد ترقی کی سختی نے نے کے مینوفی کچرنگ شعبے نے تھی جبکہ اس سال 3.5 فیصد ترقی کی۔ اس کی معاونت سروسز نے 6 فیصد Yoy ترقی کے ساتھ کی۔ صنعتی رُخ پر بڑے پیانے کے مینوفی کچرنگ شعبے نے 11MFY17 میں 5.7 فیصد ترقی کی، اور اس میں اہم ترین کر دار صارفی انتمیری اور تو انائی کے شعبوں نے ادا کیا۔ گاڑیوں کے شعبے نے دوعد دپر مشتمل ترقی کی؛ اس شعبے میں ما نگ بڑھتی رہی اور مقامی OEMs نے ماڈل متعارف کرائے۔ CPEC سے منسلک اور دیگر انفر اسٹر کچرکی سرمایہ کاری کی بدولت تعمیرات سے منسلک صنعتوں مثل اسٹیل اور سینٹ کوقی تے فراہم ہونے کا ممل جاری رہا۔

خارجی رُخ پر درآ مدات میں 17.7 فیصد اضافے اور برآ مدات میں 1.4 فیصد کی کے باعث تجارتی خسارہ وسیع ہوکر مالی سال 2017ء میں 26.9 بلین ڈالر ہوگیا جبکہ ایک سال قبل 19.3 بلین ڈالر تھا۔ درآ مدات میں اہم ترین کر دار پٹر ولیم مصنوعات نے 10.6 بلین ڈالر یعنی 21 فیصد زیادہ ترقی کی صورت میں ادا کیا۔ دوسر نے نمبر پرخوراک (15 فیصد ۲۵۲ اضافہ) اور مشینری (10 فیصد ۲۵۲ اضافہ) کے شعبے رہے۔ تیل کی قیمتوں میں اضافے ،گیس کی کی کو پورا کرنے کے لئے ایل این جی کی درآ مدات ، صارفی مصنوعات کی مانگ میں تیزی سے بڑھتے ہواضافے ، اور مختلف منصوبوں کے لئے کیپیل اشیاء کی درآ مد کے باعث مالی سال 2017ء میں درآ مدات کا بل ڈ 48.5 بلین ڈالر تک پہنچ گیا۔

مالی سال 2017ء میں ترسیل زرگزشتہ سال کے مقابلے میں 3.08 فیصد کی کا شکار ہوکر 19.3 بلئین ڈالر ہوگئیں،اوراس کےاہم ترین اسباب مشرقِ وُسطّی میں روزگار کی صورتحال اور عالمی سطح پرمتوقع سے کم حصولیات ہیں۔

مندرجہ بالا دواسباب (ترسیلِ زرمیں کی اور CA خسارے میں اضافے) کے نتیجے میں غیرز رِمبادلہ کے ذخائر پر دباؤ بڑھ رہاہے، جو زیرِ جائزہ سال کے اختیام پر 21.368 بلئین ڈالر تھے، اور پیکم جولائی 2016ء سے تا حال 1.72 بلئین ڈالر کی ہے۔

عرب لائٹ کی اوسط قیمتوں میں 19 فیصد YoY اضافے کے باوجود CPI کی سطح پیت رہی اوراس میں مالی سال 2017ء کے دوران 4.15 فیصد اضافیہ ہوا، جس کی سب سے بڑی وجہ خوراک بفل وحمل اور رہائش کرائے کے شعبوں میں قابلی ذکر ترقی ہے۔

اسٹیٹ بینک آف پاکستان نے اپنے تازہ ترین مالیاتی پالیسی کے جائزے برائے اگلے دوماہ میں پالیسی کی شرح کومتوا ترساتویں مرتبہ 5.75 فیصد برقر اردکھا ہے۔
پالیسی کمیٹی کی بدستور مثبت خیالی کی بنیاد CPEC اوردیگر منصوبے ہیں جن کی بدولت دورانِ سال روپین سبٹا مشخکم رہااوران کے ذریعے مستقبل میں آمدات متوقع ہیں۔ بازارِ زر میں موجودہ غیر بینی سیاسی صورتحال کی بھی عکاسی ہوئی، جہاں اسٹیٹ بینک آف پاکستان کی فراہم کردہ ایک عارضی چھوٹ کے نتیج میں ایک دن میں تقریبا 4 فیصد کی ہوئی۔ تاہم بعدازاں وزیرِ خزانہ کی بیش کردہ صفائی اور قیاسی کارروائیوں سے جنگ کے بھر پورعزم کے اظہار کے نتیج میں صورتحال بحال ہوگئ۔ اوائیکیوں کے توازن کے خسارہ جات کے باعث بینکاری کے نظام کے Net غیر مُلکی اٹا ثیر جات سکڑگئے ۔ مالی سال 2016ء کے اختیام پر 1.0 ٹرلین روپے تھے جبکہ مالی سال 2017ء کے اختیام پر صرف 601 بلین روپے رہ گئے۔ حکومت کے خطیر بجٹ خساروں سے نمٹیٹے کے باعث میں گی بلندس جی سے جبکہ میں کا دیا ہوئی۔ حکومت نے مالیات کے لئے اسٹیٹ بینک (۲۷۲ فیصد ۲۷۲۷) اور بینکاری کے نظام کے Net مقامی اٹا ثیر جات میں 18.3 فیصد ۲۵۲۷ ترتی ہوئی۔ حکومت نے مالیات کے لئے اسٹیٹ بینک

REPORT OF THE FUND MANAGER FOR THE YEAR ENDED JUNE 30, 2017

Fund Type and Category

Alhamra Islamic Income Fund (Formerly: MCB Islamic Income Fund) is an Open-End Shariah Compliant (Islamic) Income Scheme.

Fund Benchmark

The benchmark for ALHIIF is Six (6) months average deposits rates of three (3) A rated Scheduled Islamic Banks or Islamic windows of Conventional Banks as selected by MUFAP

Investment Objective

To generate superior risk adjusted returns by investing in short, medium and long-term Shariah Compliant Fixed income instruments.

Investment Strategy

The Fund shall seek to provide the investors with a rate of return consistent with a broadly diversified portfolio of long, medium and short term, high quality Shariah Compliant fixed income instruments.

Manager's Review

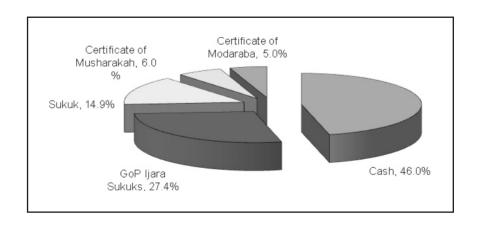
During the period under review, the fund generated an annualized return of 6.49% as against its benchmark return of 3.31%.

During the period, the fund had been increasing its exposure in GoP Ijarah Sukuk, which stood at 27.4% at period-end. The fund was 14.9% invested in Corporate Sukuks while most of the remaining exposure was in Cash & Certificate of Musharakah.

The Net Assets of the Fund as at June 30, 2017 stood at Rs. 1,981 million as compared to Rs. 968 million as at June 30, 2016 registering an increase of 104.65%.

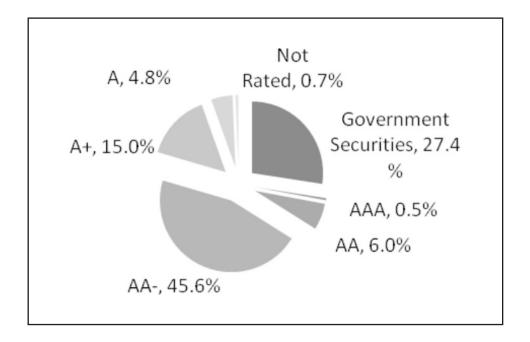
The Net Asset Value (NAV) per unit as at June 30, 2017 was Rs. 101.0756 as compared to opening NAV of Rs. 100.6677 per unit as at June 30, 2016 registering an increase of Rs. 0.4079 per unit.

Asset Allocation as on June 30, 2017 (% of total assets)



REPORT OF THE FUND MANAGER FOR THE YEAR ENDED JUNE 30, 2017

Asset Quality as on June 30, 2017 (% of total assets)



Syed Mohammad Usama Iqbal Fund Manager

Karachi: August 04, 2017

TRUSTEE REPORT TO THE UNIT HOLDERS FOR THE YEAR ENDED JUNE 30, 2017

CENTRAL DEPOSITORY COMPANY OF PAKISTAN LIMITED

Head Office:

CDC House, 99-B, Block 'B', S.M.C.H.S. Main Shahra-e-Faisal, Karachi - 74400, Pakistan. Tel: (92-21) 111-111-500 Fax: (92-21) 34326020 - 23 URL: www.cdcpakistan.com Email: info@cdcpak.com





TRUSTEE REPORT TO THE UNIT HOLDERS

ALHAMRA ISLAMIC INCOME FUND (FORMERLY MCB ISLAMIC INCOME FUND)

Report of the Trustee pursuant to Regulation 41(h) and clause 9 of Schedule V of the Non-Banking Finance Companies and Notified Entities Regulations, 2008

We Central Depository Company of Pakistan Limited, being the Trustee of Alhamra Islamic Income Fund (the Fund) are of the opinion that MCB-Arif Habib Savings and Investments Limited being the Management Company of the Fund has in all material respects managed the Fund during the year ended June 30, 2017 in accordance with the provisions of the following:

- Limitations imposed on the investment powers of the Management Company under the constitutive documents of the Fund;
- (ii) The pricing, issuance and redemption of units are carried out in accordance with the requirements of the constitutive documents of the Fund; and
- (iii) The Non-Banking Finance Companies (Establishment and Regulations) Rules, 2003, the Non-Banking Finance Companies and Notified Entities Regulations, 2008 and the constitutive documents of the Fund.


Aftab Ahmed Diwan

Chief Executive Officer

Central Depository Company of Pakistan Limited

Karachi: September 08, 2017





REPORT OF THE SHARIAH ADVISOR BOARD FOR THE YEAR ENDED JUNE 30, 2017

REPORT OF THE SHARIAH ADVISORY BOARD

Alhamdulillah, We the Shariah Advisory Board of the Fund, are issuing this report in accordance with the Offering document of Alhamra Islamic Income Fund (the Fund). The scope of the report is to express an opinion on the Shariah compliance of the Fund's activities.

It is the responsibility of M/s MCB Arif Habib Savings and Investments limited (MCBAH), the management company of the fund, to establish and maintain a system of internal controls to ensure compliance with Shariah guidelines. Our responsibility is to express an opinion, based on our review of the representation made by the management, to the extent where such compliance can be objectively verified.

A review is limited primarily to inquire to the Management Company's personnel and review of various documents prepared by the management company to comply with prescribed criteria. In the light of the above, we hereby certify that:

- We have reviewed and approved the modes of investment of ALHIIF in the light of the Shariah guidelines.
- All the provisions of the scheme and investments made on account of ALHIIF by Management Company are Shariah Compliant and in accordance with the criteria established.
- On the basis of information provided by the Management Company, all the operations of ALHIIF
 for the period from July 01, 2016 to June 30, 2017 have been in compliance with Shariah
 principles.

May Allah bless us with Tawfeeq to accomplish these cherished tasks, make us successful in this world and in the hereafter, and forgive our mistakes.

Karachi: August 04, 2017

Dr Muhammad Zubair Usmani

For and on behalf of Shariah Advisory Board

STATEMENT OF COMPLIANCE WITH THE CODE OF CORPORATE GOVERNANCE FOR THE YEAR ENDED JUNE 30, 2017

This statement is being presented by the Board of Directors of MCB Arif Habib Savings and Investments Limited, the Management Company of Alhamra Islamic Income Fund (Formerly MCB Islamic Income Fund) to comply with the Code of Corporate Governance (the code) contained in regulation # 5.19 of chapter 5 of the Rule Book of the Pakistan Stock Exchange Limited for the purpose of establishing a framework of good governance, whereby a listed company is managed in compliance with the best practices of corporate governance.

The company has applied the principles contained in the Code in the following manner:

1. The Company encourages representation of independent non-executive directors on its Board of Directors. At present the Board includes

Category	Names			
Independent Directors	1.	Dr. Syed Salman Ali Shah		
	2.	Mr. Haroun Rashid		
	3.	Mr. Mirza Qamar Beg		
Executive Directors	1.	Mr. Muhammad Saqib Saleem-Chief		
		Executive Officer		
Non – Executive Directors	1.	. Mian Mohammad Mansha-Chairman		
	2.	Mr. Ahmed Jehangir		
	3.	Mr. Samad Habib		
	4.	Mr. Nasim Beg – Vice Chairman		

The independent directors meet the criteria of independence under clause 5.19.1 (b) of the Code.

- 2. The directors have confirmed that none of them is serving as a director on more than seven listed companies, including this Company (excluding the listed subsidiaries of listed holding companies where applicable).
- 3. All the resident directors of the Company are registered as taxpayers and none of them has defaulted in payment of any loan to a banking company, a DFI or an NBFI or, being a broker of a stock exchange, has been declared as a defaulter by that stock exchange.
- 4. During the period no casual vacancy occurred on the board of the Company.
- 5. The Company has prepared a 'Code of Conduct' and has ensured that appropriate steps have been taken to disseminate it throughout the company along with its supporting policies and procedures.
- 6. The Board has developed vision / mission statement, overall corporate strategy and significant policies of the company. A complete record of particulars of significant policies along with the dates on which they were approved or amended has been maintained.
- All the powers of the Board have been duly exercised and decisions on material transactions, including appointment and determination of remuneration and terms and conditions of employment of the CEO, other executive and non-executive directors, have been taken by the Board.
- 8. Out of the total eight meetings only one meeting of the Board was presided over by the chairman which was held on August 5, 2016. Five meetings were presided over by Mr. Nasim Beg and two meetings were presided by Dr. Syed Salman Ali Shah duly elected by the board for the purpose and the Board met at least once in every quarter. Written notices of the Board meetings, along with agenda and working papers, were circulated at least seven days before the meetings. The minutes of the meetings were appropriately recorded and circulated.
- 9. During the year, one director Mr. Mirza Qamar Beg was included on the Board of Directors and is complied with the Director's Training Programme. All remaining directors on the board already possess the required training or are exempt on the basis of specified qualification and experience as required by the Code.
- 10. Company Secretary and Head of Internal Audit continued their services and there was no change in these positions during the year. The Chief Financial Officer was appointed during the year on February 02, 2017 and the board has approved the remuneration and terms and conditions of the employment of the CFO.
- 11. The Directors' Report for this year has been prepared in compliance with the requirements of the Code and fully describes the salient matters required to be disclosed.

STATEMENT OF COMPLIANCE WITH THE CODE OF CORPORATE GOVERNANCE FOR THE YEAR ENDED JUNE 30, 2017

- 12. The financial statements of the Company were duly endorsed by CEO and CFO before approval of the Board.
- 13. The Directors, CEO and executives do not hold any interest in the shares of the Company other than that disclosed in the pattern of shareholding.
- 14. The Company has complied with all the corporate and financial reporting requirements of the Code.
- 15. The Board has formed an Audit Committee. It comprises of four members, all of whom are non-executive directors including the chairman of the committee who is an independent director.
- 16. The meetings of the Audit Committee were held at least once every quarter prior to approval of interim and final results of the Company as required by the Code. The terms of reference of the Committee have been formed and advised to the Committee for compliance.
- 17. The Board has formed an HR and Remuneration Committee. It comprises of five members, of whom four are non-executive directors and one is executive Director and the chairman of the committee is also a non-executive director.
- 18. The Board has set up an effective internal audit function, the members of which are suitably qualified and experienced for the purpose and are conversant with the policies and procedures of the Company.
- 19. The statutory auditors of the Company have confirmed that they have been given a satisfactory rating under the quality control review program of the ICAP, that they or any of the partners of the firm, their spouses and minor children do not hold shares of the Company and that the firm and all its partners are in compliance with International Federation of Accountants (IFAC) guidelines on code of ethics as adopted by the ICAP.
- 20. The statutory auditors or the persons associated with them have not been appointed to provide other services except in accordance with the listing regulations and the auditors have confirmed that they have observed IFAC guidelines in this regard.
- 21. The 'closed period', prior to the announcement of interim/final results, and business decisions, which may materially affect the market price of company's securities, was determined and intimated to directors, employees and stock exchange.
- 22. Material/price sensitive information has been disseminated among all market participants at once through stock exchange.
- 23. The Board has formulated a mechanism for an annual evaluation of its own performance. The evaluation has been done in the board meeting held on August 04, 2017.
- 24. The company has complied with the requirements relating to maintenance of register of persons having access to inside information by designated senior management officer in a timely manner and maintained proper record including basis for inclusion or exclusion of names of persons from the said list.
- 25. We confirm that all other material principles enshrined in the Code have been complied with.

On behalf of the Board

Muhammad Saqib Saleem Chief Executive Officer Karachi: August 04, 2017

Nasim Beg Director / Vice Chairman

REVIEW REPORT TO UNIT HOLDERS ON THE STATEMENT OF COMPLIANCE WITH THE BEST PRACTICES OF THE CODE OF CORPORATE GOVERNANCE



A.F.FERGUSON&CO.

REVIEW REPORT TO THE UNIT HOLDERS ON THE STATEMENT OF COMPLIANCE WITH THE CODE OF CORPORATE GOVERNANCE

We have reviewed the enclosed Statement of Compliance with the best practices contained in the Code of Corporate Governance (the Code) prepared by the Board of Directors of MCB-Arif Habib Savings and Investments Limited, the Management Company of Alhamra Islamic Income Fund (Formerly MCB Islamic Income Fund) (the Fund) for the year ended June 30, 2017 to comply with the requirements of regulation no. 5.19 of chapter 5 of the Rule Book of the Pakistan Stock Exchange Limited where the Fund is listed.

The responsibility for compliance with the Code is that of the Board of Directors of the Management Company (MCB-Arif Habib Savings and Investments Limited). Our responsibility is to review, to the extent where such compliance can be objectively verified, whether the Statement of Compliance reflects the status of the Fund's compliance with the provisions of the Code and report if it does not and to highlight any non-compliance with the requirements of the Code. A review is limited primarily to inquiries of the Management Company's personnel and review of various documents prepared by the Management Company to comply with the Code.

As a part of our audit of the financial statements, we are required to obtain an understanding of the accounting and internal control systems sufficient to plan the audit and develop an effective audit approach. We are not required to consider whether the Board of Directors' statement on internal control covers all risks and controls or to form an opinion on the effectiveness of such internal controls, the Management Company's corporate governance procedures and risks.

The Code requires the Management Company to place before the Audit Committee, and upon recommendation of the Audit Committee, place before the Board of Directors for their review and approval of the Fund's related party transactions distinguishing between transactions carried out on terms equivalent to those that prevail in arm's length transactions and transactions which are not executed at arm's length price and recording proper justification for using such alternate pricing mechanism. We are only required and have ensured compliance of this requirement to the extent of the approval of the related party transactions by the Board of Directors upon recommendation of the Audit Committee. We have not carried out any procedures to determine whether the related party transactions were undertaken at arm's length price or not.

Based on our review, nothing has come to our attention which causes us to believe that the Statement of Compliance does not appropriately reflect the Management Company's compliance for and on behalf of the Fund, in all material respects, with the best practices contained in the Code of Corporate Governance as applicable to the Fund for the year ended June 30, 2017.

Chartered Accountants

Dated: September 12, 2017

Karachi

A. F. FERGUSON & CO., Chartered Accountants, a member firm of the PwC network
State Life Building No. 1-C, I.I. Chundrigar Road, P.O. Box 4716, Karachi-74000, Pakistan
Tel: +92 (21) 32426682-6/32426711-5; Fax: +92 (21) 32415007/32427938/32424740; <www.pwc.com/pk>

INDEPENDENT AUDITOR'S REPORT TO THE UNIT HOLDERS FOR THE YEAR ENDED JUNE 30, 2017



A-F-FERGUSON&CO.

INDEPENDENT AUDITORS' REPORT TO THE UNIT HOLDERS

REPORT ON THE FINANCIAL STATEMENTS

We have audited the accompanying financial statements of **Alhamra Islamic Income Fund (Formerly MCB Islamic Income Fund)** (hereinafter referred to as the 'Fund'), which comprise the statement of assets and liabilities as at June 30, 2017, and the related income statement, statement of comprehensive income, distribution statement, statement of movement in unit holders' fund and cash flow statement for the year then ended, and a summary of significant accounting policies and other explanatory notes.

Management Company's responsibility for the financial statements

The Management Company (MCB-Arif Habib Savings and Investments Limited) of the Fund is responsible for the preparation and fair presentation of these financial statements in accordance with approved accounting standards as applicable in Pakistan, and for such internal control as management determines is necessary to enable the preparation of financial statements that are free from material misstatement, whether due to fraud or error.

Auditors' responsibility

Our responsibility is to express an opinion on these financial statements based on our audit. We conducted our audit in accordance with the International Standards on Auditing as applicable in Pakistan. Those standards require that we comply with ethical requirements and plan and perform the audit to obtain reasonable assurance about whether the financial statements are free from material misstatement.

An audit involves performing procedures to obtain audit evidence about the amounts and disclosures in the financial statements. The procedures selected depend on the auditors' judgment, including the assessment of the risks of material misstatement of the financial statements, whether due to fraud or error. In making those risk assessments, the auditor considers internal control relevant to the entity's preparation and fair presentation of the financial statements in order to design audit procedures that are appropriate in the circumstances, but not for the purpose of expressing an opinion on the effectiveness of the entity's internal control. An audit also includes evaluating the appropriateness of accounting policies used and the reasonableness of accounting estimates made by management, as well as evaluating the overall presentation of the financial statements.

We believe that the audit evidence we have obtained is sufficient and appropriate to provide a basis for our audit opinion.

Opinion

In our opinion, the financial statements give a true and fair view of the state of the financial position of the Fund as at June 30, 2017 and of its financial performance, its cash flows and transactions for the year then ended in accordance with the approved accounting standards as applicable in Pakistan.

Other matters

The financial statements of the Fund for the year ended June 30, 2016 were audited by another firm of Chartered Accountants who had expressed an unmodified opinion on those financial statements vide their report dated August 05, 2016.

REPORT ON OTHER LEGAL AND REGULATORY REQUIREMENTS

In our opinion, the financial statements have been prepared in all material respects in accordance with the relevant provisions of the Non-Banking Finance Companies and Notified Entities Regulations, 2008.

Chartered Accountants

Engagement Partner: Rashid A. Jafer

Dated: September 12, 2017

Karachi

A. F. FERGUSON & CO., Chartered Accountants, a member firm of the PwC network State Life Building No. 1-C, I.I. Chundrigar Road, P.O. Box 4716, Karachi-74000, Pakistan Tel: +92 (21) 32426682-6/32426711-5; Fax: +92 (21) 32415007/32427938/32424740; <www.pwc.com/pk>

= KARACHI = LAHORE = ISLAMABAD

STATEMENT OF ASSETS AND LIABILITIES AS AT JUNE 30, 2017

	Note	2017 (Rupees	2016
ASSETS		(Rupees	m 000)
Bank balances	4	971,901	270,361
Investments	5	1,067,558	720,660
Profit receivable	6	12,942	6,276
Deposit and other receivable	7	252	237
Total assets		2,052,653	997,534
LIABILITIES			
Payable to MCB-Arif Habib Savings and Investments Limited -	Γ		
Management Company	8	1,098	640
Payable to Central Depository Company of Pakistan Limited - Trustee	9	184	152
Payable to the Securities and Exchange Commission of Pakistan	10	779	837
Accrued expenses and other liabilities	11	14,869	27,800
Advance against issuance of units	Ĺ	54,583	-
Total liabilities		71,513	29,429
NET ASSETS	-	1,981,140	968,105
UNIT HOLDERS' FUND (AS PER STATEMENT ATTACHED)	=	1,981,140	968,105
CONTINGENCIES AND COMMITMENTS	12		
		(Number o	f units)
NUMBER OF UNITS IN ISSUE	=	19,600,586	9,616,837
		(Rupe	es)
NET ASSET VALUE PER UNIT	=	101.0756	100.6677
FACE VALUE PER UNIT	_	100.0000	100.0000

The annexed notes 1 to 25 form an integral part of these financial statements.

For MCB-Arif Habib Savings and Investments Limited (Management Company)

Chief Executive Officer

Chief Financial Officer

INCOME STATEMENT FOR THE YEAR ENDED JUNE 30, 2017

	Note	2017 (Rupees	2016 in '000)
INCOME			
Gain on sale of investment - net		2,396	2,795
Unrealised appreciation / (diminution) on re-measurement of investments classified as financial assets at fair value through profit or loss - net	5.3	6,895	(1,006)
Profit / mark-up on:			
- Government securities		12,657	34,802
- Quoted sukuk certificates		14,052	9,225
- Bank balances		28,116	24,125
- Certificates of modaraba and term deposit receipts		6,023 60,848	510 68,662
Reversal of provision against Workers' Welfare Fund	11.2	11,490	-
Other Income		2	
Total income		81,631	70,451
EXPENSES			
Remuneration of the Management Company	8.1	6,522	7,042
Sindh sales tax on remuneration of the Management Company	8.2	848	1,144
Federal excise duty on remuneration of the Management Company	11.1	-	1,125
Remuneration of the Trustee	9.1	1,712	1,836
Sindh Sales tax on remuneration of the Trustee	9.2	223	212
Annual fee to the Securities and Exchange Commission of Pakistan	10.1	779	837
Amortisation of preliminary expenses and floatation costs		-	192
Auditors' remuneration	13	631	654
Settlement and bank charges		389	242
Fees and subscription		343	308
Shariah advisory fee		900	691
Allocated expenses and related taxes	8.3	1,174	700
Legal and professional charges		72	104
Provision against Sindh Workers' Welfare Fund	11.2	1,924	
Printing and related costs		147	117
Total expenses		15,664	15,204
Net income for the year before element of loss and capital losses included in			
prices of units issued less those in units redeemed - net		65,967	55,247
Element of loss and capital losses included in prices of units issued			
less those in units redeemed - net			
- arising from realised / unrealised gains / (losses)		(1,164)	(740)
- arising from other income		(13,620)	(17,928)
		(14,784)	(18,668)
Net income for the year before taxation	_	51,183	36,579
Taxation	15	-	-
Net income for the year after taxation	_	51,183	36,579

The annexed notes 1 to 25 form an integral part of these financial statements.

For MCB-Arif Habib Savings and Investments Limited (Management Company)

Chief Executive Officer

Chief Financial Officer

STATEMENT OF OTHER COMPREHENSIVE INCOME FOR THE YEAR ENDED JUNE 30, 2017

	2017 2016 (Rupees in '000)		
Net income for the year after taxation	51,183	36,579	
Other comprehensive income for the year			
Items that are or may be reclassified subsequently to the income statement			
 Unrealised appreciation on re-measurement of investments classified as available-for-sale' 	-	114	
- Unrealised appreciation on re-measurement of investments classified as 'available for sale' transferred to income statement upon sale of investments	(114)	-	
Total comprehensive income for the year	51,069	36,693	

The annexed notes 1 to 25 form an integral part of these financial statements.

For MCB-Arif Habib Savings and Investments Limited (Management Company)

Chief Executive Officer

Chief Financial Officer

DISTRIBUTION STATEMENT FOR THE YEAR ENDED JUNE 30, 2017

	2017 (Rupees in	2016
Undistributed income brought forward comprises of:	(1	,
- Realised gain	12,157	9,676
- Unrealised loss	(5,329)	(6,757)
Total undistributed income brought forward	6,828	2,919
Element of income / (loss) and capital gains / (losses) included		
in prices of units issued less those in units redeemed - net	6,541	(601)
Net income for the year after taxation	51,183	36,579
Final distribution at the rate of Rs 6.1 (2016: Rs 4.6) per unit for the year		
ended June 30, 2017 [Date of declaration: June 19, 2017 (2016: June 27, 2016)]	(42,949)	(32,069)
Undistributed income carried forward	21,603	6,828
Undistributed income carried forward comprises of:		
- Realised gain	9,278	12,157
- Unrealised gain / (loss)	12,325	(5,329)
	21,603	6,828

The annexed notes 1 to 25 form an integral part of these financial statements.

For MCB-Arif Habib Savings and Investments Limited (Management Company)

Chief Executive Officer

Chief Financial Officer

STATEMENT OF MOVEMENT IN UNIT HOLDER'S FUND FOR THE YEAR ENDED JUNE 30, 2017

	2017 (Rupees i	2016 in '000)
Net assets at beginning of the year	968,105	1,261,060
Issue of 41,029,210 units (2016: 9,192,778 units) Redemption of 31,045,461 units (2016: 12,162,535 units)	4,194,348 (3,204,217) 990,131	924,066 (1,240,313) (316,247)
Element of (income) / loss and capital (gains) / losses included in prices of units issued less those in units redeemed - net - transferred to the Income Statement		
 - arising from realised / unrealised gains / (losses) - arising from other income - transferred to distribution statement 	1,164 13,620	740 17,928
Element of income / (loss) and capital gains / (losses) included in prices	6,541 21,325	(601) 18,067
of units issued less those in units redeemed - transferred to the distribution statement - net	(6,541)	601
Gain on sale of investment - net	2,396	2,795
Unrealised appreciation / (diminution) on re-measurement of investments classified as financial assets at fair value through profit or loss - net	6,895	(1,006)
Unrealised appreciation on re-measurement of investments classified as available-for-sale'	-	114
Unrealised appreciation on re-measurement of investments classified as 'available for sale' transferred to income statement upon sale of investments	(114)	-
Other income (net of expenses) Total comprehensive income for the year	41,892 51,069	34,790 36,693
Final distribution at the rate of Rs 6.1 (2016: Rs 4.6) per unit for the year ended June 30, 2017 [Date of distribution: June 19, 2017 (2016: June 27, 2016)]	(42,949)	(32,069)
Net assets at end of the year	1,981,140	968,105
Net assets value per unit as at beginning of the year	100.6677	100.1908
Net assets value per unit as at end of the year	101.0756	100.6677

The annexed notes 1 to 25 form an integral part of these financial statements.

For MCB-Arif Habib Savings and Investments Limited (Management Company)

Chief Executive Officer

Chief Financial Officer

CASH FLOW STATEMENT FOR THE YEAR ENDED JUNE 30, 2017

	Note	2017 (Rupees i	2016 n '000)	
CASH FLOWS FROM OPERATING ACTIVITIES		` •	,	
Net income for the year after taxation		51,183	36,579	
Adjustments for:				
Unrealised (appreciation) / diminution on re-measurement of investments classified as financial assets at fair value through profit or loss - net Amortisation of preliminary expenses and floatation costs		(6,895)	1,006 192	
Reversal of provision against Workers' Welfare Fund Provision against Sindh Workers' Welfare Fund		(11,490) 1,924	-	
Element of (income) / loss and capital (gains) / losses included in prices of units issued less those in units redeemed - net				
- arising from realised / unrealised gains / (losses)		1,164	740	
- arising from other income	-	13,620	17,928	
(Increase) / decrease in assets		49,506	56,445	
Investments - net	Г	(340,117)	32,858	
Profit receivable		(6,666)	14,631	
Deposit and other receivable		(15)	(8)	
- · · · · · · · · · · · · · · · · · · ·	L	(346,798)	47,481	
Increase / (decrease) in liabilities	_			
Payable to MCB-Arif Habib Savings and Investments Limited -				
Management Company		458	(725)	
Payable to Central Depository Company of Pakistan Limited - Trustee		32	(1)	
Payable to the Securities and Exchange Commission of Pakistan		(58)	(361)	
Accrued expenses and other liabilities		(3,365)	(1,168)	
Advance against issuance of units	L	54,583	(2.255)	
		51,650	(2,255)	
Net cash flows from operating activities	-	(245,642)	101,671	
CASH FLOWS FROM FINANCING ACTIVITIES				
Amount received against issuance of units	Г	4,194,348	924,066	
Amount paid against redemption of units		(3,204,217)	(1,240,313)	
Distributions paid during the year		(42,949)	(32,069)	
Net cash flows from financing activities	_	947,182	(348,316)	
Net increase / (decrease) in cash and cash equivalents during the year	-	701,540	(246,645)	
Cash and cash equivalents at the beginning of the year		270,361	517,006	
Cash and cash equivalents at the end of the year	4	971,901	270,361	

The annexed notes 1 to 25 form an integral part of these financial statements.

For MCB-Arif Habib Savings and Investments Limited

(Management Company)

Chief Executive Officer Chief Financial Officer

1 LEGAL STATUS AND NATURE OF BUSINESS

Alhamra Islamic Income Fund (formerly MCB Islamic Income Fund) (the Fund) was established under a trust deed executed between MCB Asset Management Company Limited (which merged with and into Arif Habib Investments Limited with effect from June 27, 2011) as the Management Company and the Central Depository Company of Pakistan Limited (CDC) as the Trustee. Pursuant to the merger of MCB-Asset Management Company Limited and Arif Habib Investments Limited, the name of the Management Company (Arif Habib Investments Limited being the surviving entity) has been changed from Arif Habib Investments Limited to MCB-Arif Habib Savings and Investments Limited. The Trust Deed was approved by the Securities and Exchange Commission of Pakistan (SECP) on January 25, 2011 and was executed on March 7, 2011. According to the Trust Deed, the first accounting period of the Fund commenced from May 1, 2011 i.e. the date on which the trust property was first paid or transferred to the Trustee. The SECP has approved Supplemental Trust Deed, under the Non-Banking Finance Companies and Notified Entities Regulations, 2008 (the NBFC Regulations), vide its letter No. SCD/AMCW/MCBAHSIL/MCBIIF/396/2017 dated January 25, 2017 to modify and restate the previous Trust Deed to effectuate renaming of the Fund to Alhamra Islamic Income Fund.

The Management Company of the Fund has been licensed to act as an Asset Management Company under the Non-Banking Finance Companies (Establishment and Regulation) Rules, 2003 (the NBFC Rules) through a certificate of registration issued by the SECP. The registered office of the Management Company is situated at 24th Floor, Centre Point, off. Shaheed-e-Millat Expressway, near KPT interchange, Karachi, Pakistan.

The Fund is an open-end collective investment scheme categorised as a "Shariah Compliant (Islamic) Income" scheme by the Board of Directors of the Management Company pursuant to Circular 7 of 2009 dated March 6, 2009 issued by the SECP. It offers units for public subscription on a continuous basis. The units of the Fund are transferable and can also be redeemed by surrendering them to the Fund. The Fund is listed on the Pakistan Stock Exchange Limited.

The objective of the Fund is to seek to generate superior risk adjusted returns by investing in short, medium and long-term high quality Shariah Compliant fixed income instruments.

The Pakistan Credit Rating Agency Limited (PACRA) has assigned Management quality rating of AM2++ dated June 23, 2017 to the Management Company and AA-(f) as stability rating dated July 12, 2017 to the Fund.

Title to the assets of the Fund is held in the name of Central Depository Company of Pakistan Limited as the Trustee of the Fund.

2 BASIS OF PREPARATION

2.1 Statement of compliance

These financial statements have been prepared in accordance with the approved accounting standards as applicable in Pakistan. The approved accounting standards comprise of such International Financial Reporting Standards (IFRSs) issued by the International Accounting Standards Board as are notified under the Companies Ordinance, 1984, the requirements of the Trust Deed, the Non-Banking Finance Companies (Establishment and Regulations) Rules, 2003 (the NBFC Rules), the Non-Banking Finance Companies and Notified Entities Regulations, 2008 (the NBFC Regulations) and the directives issued by the SECP. Wherever the requirements of the Trust Deed, the NBFC Rules, the NBFC Regulations or the directives issued by the SECP differ with the requirements of the IFRSs, the requirements of the Trust Deed, the NBFC Regulations or the directives issued by the SECP prevail.

The Directors of the asset management company declare that these financial statements give a true and fair view of the state of affairs of the Fund.

2.2 Standards, Interpretations and amendments to published approved accounting standards that are effective in the current year

There are certain new and amended standards and interpretations that are mandatory for the Fund's accounting period beginning on or after July 1, 2016 but are considered not to be relevant or to have any significant effect on the Fund's operations and are, therefore, not disclosed in these financial statements.

2.3 Standards, Interpretations and amendments to published approved accounting standards that are not yet effective

The following standards, amendments and interpretations with respect to approved accounting standards would be 2.3.1 effective from the date mentioned below against the respective standards, amendments or interpretations:

Standards, Interpretations or Amendments

Effective date (accounting period beginning on or after)

- IFRS-9 Financial Instruments

January 1, 2018 January 1, 2018

- IFRS-15 Revenue from contracts with customers

- IFRS-16 Leases

January 1, 2019

- 2.3.2 The Companies Act, 2017 (the Act) has been enacted on May 30, 2017, superseding the Companies Ordinance, 1984. The Act does not impact the financial statements of the Fund for the year ended June 30, 2017.
- The impact of standards, interpretations and amendments to published approved accounting standards that are not yet 2.3.3 effective is yet to be determined by the Management Company of the Fund.

2.4 Critical accounting estimates and judgments

The preparation of the financial statements in conformity with the approved accounting standards requires the management to make estimates, judgments and assumptions that affect the reported amounts of assets and liabilities, income and expenses. It also requires the management to exercise judgment in the application of its accounting policies. The estimates, judgments and associated assumptions are based on historical experience and various other factors that are believed to be reasonable under the circumstances. These estimates and underlying assumptions are reviewed on an ongoing basis. Revisions to accounting estimates are recognised in the year in which the estimate is revised if the revision affects only that year, or in the year of revision and future years if the revision affects both current and future years.

The areas involving a degree of judgment or complexity, or areas where estimates and assumptions are significant to the financial statements are as follows:

- Classification and valuation of investments (note 3.2.1 and 5.1)
- Impairment of financial assets (note 3.2.6)
- Taxation (note 3.6 and 16)

2.5 Accounting convention

These financial statements have been prepared under the historical cost convention, except for certain investments which are stated at fair value.

2.6 Functional and presentation currency

Items included in these financial statements are measured using the currency of the primary economic environment in which the Fund operates. These financial statements are presented in Pakistani Rupees which is the Fund's functional and presentation currency.

3 SUMMARY OF SIGNIFICANT ACCOUNTING POLICIES

The significant accounting policies applied in the preparation of these financial statements are set out below. These policies have been consistently applied unless otherwise stated.

3.1 Cash and cash equivalents

Cash and cash equivalents comprise of bank balances and short term highly liquid investments with original maturity of three months or less, are readily convertible to known amounts of cash, are subject to an insignificant risk of changes in value, and are held for the purpose of meeting short term cash commitments rather than for investments and other purposes.

3.2 Financial assets

3.2.1 Classification

The Fund classifies its financial assets into the following categories: financial assets at fair value through profit or loss, loans and receivables and available for sale. The classification depends on the purpose for which the financial assets were acquired. The management determines the appropriate classification of its financial assets at initial recognition and re-evaluates this classification on a regular basis.

Investments are categorised as follows:

a) Financial assets at fair value through profit or loss

Financial assets that are acquired principally for the purpose of generating profits from short-term fluctuations in prices are classified as financial assets at fair value through profit or loss category. These include held for trading investments and such other investments that, upon initial recognition, are designated under this category.

b) Loans and receivables

These are non-derivative financial assets with fixed or determinable payments that are not quoted in an active market.

c) Available-for-sale

Available for sale financial assets are those non-derivative financial assets that are designated as available for sale or are not classified as (a) financial assets at fair value through profit or loss or (b) loans and receivables. These are intended to be held for an indefinite period of time which may be sold in response to the needs for liquidity or change in price.

3.2.2 Derivatives

These are measured at fair value. Derivatives with positive fair values (unrealised gains) are included in fair value of derivative asset and derivatives with negative fair values (unrealised losses) are included in fair value of derivative liability in the statement of assets and liabilities. The resultant gains and losses are included in the income statement.

3.2.3 Regular way contracts

Regular purchases and sales of financial assets are recognised on the trade date i.e. the date on which the Fund commits to purchase or sell the asset.

3.2.4 Initial recognition and measurement

Financial assets are initially recognised at fair value plus transaction costs except for financial assets carried at fair value through profit or loss. Financial assets carried at fair value through profit or loss are initially recognised at fair value and transaction costs are expensed out in the income statement.

3.2.5 Subsequent measurement

a) Financial assets 'at fair value through profit or loss' and 'available for sale'

Subsequent to initial recognition, financial instruments classified as 'at fair value through profit or loss' and 'available-for-sale' are measured at fair value.

Gains or losses arising, from changes in the fair value and on sale of the financial assets 'at fair value through profit or loss' are recognised in the Income Statement.

Changes in the fair value of financial instruments classified as 'available-for-sale' are recognised in other comprehensive income until derecognised or impaired, when the accumulated fair value adjustments recognised in other comprehensive income are included in the Income Statement.

Basis of valuation

- The fair value of investments in Government securities is determined by reference to the quotations obtained from the PKISRV rate sheet on the MUFAP website.
- Other debt securities are valued on the basis of rates determined by the Mutual Funds Association of Pakistan (MUFAP) in accordance with the methodology prescribed by SECP for valuation of debt securities vide its circular no. 33 of 2012 dated October 24, 2012 (which is essentially the same as contained in circular no. 1 of 2009 previously used). In the determination of the rates, MUFAP takes into account the holding pattern of these securities and categorises them as traded, thinly traded and non-traded securities. The circular also specifies the valuation process to be followed for each category as well as the criteria for the provisioning of non-performing debt securities.

b) Loans and receivables

Subsequent to initial recognition financial assets classified as loans and receivables are carried at amortised cost using the effective yield method.

Gains or losses are recognised in the income statement when the financial assets carried at amortised cost are derecognised or impaired.

3.2.6 Impairment

The Fund assesses at each reporting date whether there is an objective evidence that the financial assets or a group of financial assets are impaired. The carrying value of the Fund's assets are reviewed at each reporting date to determine whether there is any indication of impairment. If any such indication exists, the recoverable amount of such asset is estimated. An impairment loss is recognised whenever the carrying amount of an asset exceeds its recoverable amount.

In the case of equity securities classified as 'available for sale', a significant or prolonged decline in the fair value of the security below its cost is considered as an objective evidence of impairment. In case of impairment of available for sale securities, the cumulative loss previously recognised in other comprehensive income is removed therefrom and included in the Income Statement. Impairment losses recognised in the income statement on equity securities are only reversed when the equity securities are derecognised.

For certain other financial assets, a provision for impairment is established when there is an objective evidence that the Fund will not be able to collect all amounts due according to the original terms. The provision against these amounts is made as per the provisioning policy duly formulated and approved by the Board of Directors of the Management Company in accordance with the requirements of the Securities and Exchange Commission of Pakistan.

3.2.7 Derecognition

Financial assets are derecognised when the rights to receive cash flows from the investments have expired or the Fund has transferred substantially all risks and rewards of ownership.

3.3 Financial liabilities

All financial liabilities are recognised at the time when the Fund becomes a party to the contractual provisions of the instrument. These are initially recognised at fair value and subsequently stated at amortised cost.

A financial liability is derecognised when the obligation under the liability is discharged, cancelled or expired.

3.4 Offsetting of financial assets and liabilities

Financial assets and financial liabilities are offset and the net amount is reported in the statement of assets and liabilities when there is a legally enforceable right to set off the recognised amounts and there is an intention to settle on a net basis, or to realise the assets and settle the liabilities simultaneously.

3.5 Provisions

Provisions are recognised when the Fund has a present, legal or constructive, obligation as a result of past events, it is probable that an outflow of resources embodying economic benefits will be required to settle the obligation and a reliable estimate of the amount of the obligation can be made. Provisions, if any, are regularly reviewed and adjusted to reflect the current best estimate.

3.6 Taxation

The income of the Fund is exempt from income tax under clause 99 of Part I of the Second Schedule to the Income Tax Ordinance, 2001 subject to the condition that not less than ninety percent of its accounting income for the year, as reduced by capital gains, whether realised or unrealised, is distributed to the unit holders as cash dividend.

The Fund is also exempt from the provisions of section 113 (minimum tax) under clause 11A of Part IV of the Second Schedule to the Income Tax Ordinance, 2001.

3.7 Dividend distribution and appropriations

Dividend distributions and appropriations are recorded in the period in which the distributions and appropriations are approved.

Distributions declared including bonus units are recorded in the period in which they are approved. Regulation 63 of the NBFC Regulations requires the Fund to distribute 90% of the net accounting income other than capital gains to the unit holders.

3.8 Issue and redemption of units

Units issued are recorded at the offer price, determined by the Management Company for the applications received by the distributors during business hours on that date. The offer price represents the net asset value per unit as of the close of the business day plus the allowable sales load and any provision for duties and charges, if applicable. The sales load is payable to investment facilitators, distributors and the Management Company.

Units redeemed are recorded at the redemption price, applicable to units for which the distributors receive redemption applications during business hours of that day. The redemption price represents the net asset value per unit as of the close of the business day less any back-end load, any duties, taxes, and charges on redemption, if applicable.

3.9 Element of income / (loss) and capital gains / (losses) included in the prices of units issued less those in units redeemed

An equalisation account called the 'element of income / (loss) and capital gains / (losses) included in prices of units issued less those in units redeemed' is created, in order to prevent the dilution of per unit income and distribution of income already paid out on redemption.

The element of income / (loss) and capital gains / (losses) included in prices of units issued less those in units redeemed to the extent that is represented by distributable income earned during the year is recognised in the income statement and the element of income / (loss) and capital gains / (losses) included in prices of units issued less those in units redeemed represented by distributable income carried forward from prior periods is included in the distribution statement.

3.10 Net asset value per unit

The Net Asset Value (NAV) per unit, as disclosed in the statement of assets and liabilities, is calculated by dividing the net assets of the Fund by the number of units in circulation at the year end.

3.11 Revenue recognition

- Gain or loss on sale of investment is accounted for in the income statement in the period in which it arises.
- Unrealised gain / loss arising on revaluation of investments classified as 'at fair value through profit or loss' is included in the income statement in the period in which it arises.
- Unrealised gain / loss arising on revaluation of investments classified as available for sale is included in other comprehensive income in the period in which it arises.
- Income on bank balances, certificates of modaraba, term deposit receipts, debt and government securities is recognised on an accrual basis using the effective yield method.

3.12 Expenses

All expenses including management fee and trustee fee are recognised in the Income Statement on an accrual basis. Allocated expenses (note 7.3) are recognised at the rate of 0.1% per annum of the average annual net assets of the Fund.

3.13 Earnings per unit

Earnings per unit (EPU) has not been disclosed as in the opinion of the management, determination of weighted average units for calculating EPU is not practicable.

		Note	2017	2016
			(Rupees in '000)	
4	BANK BALANCES			
	Bank balances			
	- in saving accounts	4.1	952,302	84,241
	- in current accounts	4.2	19,599	186,120
			971,901	270,361

- 4.1 These carry profit at the rates ranging between 3.75% to 5.65% (2016: 3.75% and 6.05%) per annum and include Rs 2.05 million (2016: Rs 1.14 million) maintained with MCB Bank Limited, a connected person / related party, which carries profit at the rate of 3.75% (2016: 3.75%) per annum.
- **4.2** These include Rs 4.7 million (2016: Rs 184.19 million) maintained with MCB Bank Limited, a connected person / related party.

		Note	2017 (Rupe	2016 es in '000)
5	INVESTMENTS			
	'At fair value through profit or loss' - held for trading			
	Government securities	5.1.1	548,651	558,065
	Quoted sukuk certificates	5.1.2	298,907	113,115
	Available for sale			
	Government securities	5.2	-	49,480
	Loans and receivables			
	Certificates of modaraba	5.4	100,000	-
	Certificates of musharika	5.5	120,000	-
			1,067,558	720,660

- 5.1 'At fair value through profit or loss' held for trading
- 5.1.1 Government securities Government of Pakistan (GoP) Ijara sukuks

			Face	value						
Issue date	Tenor	As at July 1, 2016	Purchased during the year	Sold / matured during the year	As at June 30, 2017	Carrying value as at June 30, 2017	Market value as at June 30, 2017	Unrealised appreciation / (diminution) as at June 30, 2017	Market value as a percentage of net assets	Market value as a percentage of total investments
(Rupees in '000)										
25 June 2014	3 years	347,500	_	347,500	_	-	-	-	-	-
18 December 2015	3 years	212,500	-	212,500	-	-	-	-	-	-
29 March 2016	3 years	-	110,000	110,000	-	-	-	-	-	-
30 June 2017	3 years	-	545,000	-	545,000	545,000	548,651	3,651	27.69%	51.39%
Total June 30, 201	7					545,000	548,651	3,651	27.69%	51.39%
Total June 30, 201	6					559,080	558,065	(1,015)	:	

- 5.1.1.1 The cost of investments as at June 30, 2017 amounts to Rs 545 million (2016: Rs 559.080 million).
- 5.1.1.2 These securities are held in the IPS account of United Bank Limited maintained with the State Bank of Pakistan. This carries profit at the rate of 5.24% (2016: 3.89% to 5.46%) per annum and will mature on June 30, 2020 (2016: June 25, 2017 and December 18, 2018).

5.1.2 Quoted sukuk certificates

		Number o	f certificate	es						
Issuer	As at July 1, 2016	Purchased during the year	matured	As at June 30, 2017	Carrying value as at June 30, 2017	Market value as at June 30, 2017	Unrealised appreciation / (diminution) as at June 30, 2017	Market value as a percentage of net assets	Market value as a percentage of total investments	Investments as a percentage of total issue size
						(Rupees in	'000)			•
Engro Fertilizers Limited (face value Rs 5,000 each)	23,600	-	-	23,600	97,830	97,856	26	4.94%	9.17%	3.69%
Meezan Bank Limited (face value Rs 1,000,000 each)	_	100	_	100	102.000	104.259	2,259	5.26%	9.77%	1.43%
Ghani Gases Limited					,	,	_,			
(face value Rs 1,000,000 each)	-	1,000	-	1,000	95,833	96,792	959	4.89%	9.07%	7.69%
Total June 30, 2017					295,663	298,907	3,244	15.09%	28.01%	•
Total June 30, 2016					113,106	113,115	9			

5.1.2.1 Significant terms and conditions of sukuk certificates held as at June 30, 2017 are as follows:

Particulars	Issue date	Maturity date	Offered rate	Profit rate	Issue rating	Secured /
Engro Fertilizers Limited	July 9, 2014	July 9, 2019	6 month kibor + 1.75%	7.89%	AA-	Secured
Meezan Bank Limited	September 22, 2016	September 22, 2026	6 month kibor + 0.50%	6.62%	AA-	Secured
Ghani Gases Limited	February 3, 2017	February 3, 2023	3 months KIBOR + 1.00%	7.14%	A	Secured

5.1.2.2 The cost of investments as at June 30, 2017 amounts to Rs 290.233 million (2016: Rs 109.150 million).

5.2 Available-for-sale

Government securities - Government of Pakistan (GoP) Ijara sukuks

			Face value							
Issue date	Tenor	As at July 1, 2016	Purchased during the year	matured	As at June 30, 2017	Carrying value as at June 30, 2017	Market value as at June 30, 2017	Unrealised appreciation / (diminution) as at June 30, 2017	Market value as a percentage of net assets	
(Rupees in '000)										
June 25, 2014	3 years	50,000	-	50,000	-	-	-	-	-	-
Total June 30, 2	016					49,366	49,480	114		

5.2.1 The cost of investments as at June 30, 2017 amounts to Nil (2016: Rs 49.366 million). This carries profit at the rate of Nil (2016: 3.98%) per annum

5.3	Unrealised appreciation / (diminution) on re-measurement	Note	2017	2016
	of investments classified as financial assets at fair value		(Rupee	s in '000)
	through profit or loss - net			
	Market value as at June 30	5.1.1 & 5.1.2	847,558	671,180
	Less: carrying value as at June 30	5.1.1 & 5.1.2	(840,663)	(672,186)
			6,895	(1,006)

- 5.4 These carry profit at the rate of 6.00% (2016: Nil) per annum and is due to mature by March 30, 2018. At June 30, 2017, Certificate of Modaraba represented 5.05% (2016: Nil) of the total net assets of the Fund.
- 5.5 These carry profit at the rate of 6.30% (2016: Nil) per annum and is due to mature by December 14, 2017. At June 30, 2017, Certificate of Musharika represented 6.05% (2016: Nil) of the total net assets of the Fund.

6	PROFIT RECEIVABLE	Note	2017 (Rupees	2016 in '000)
	Profit receivable on:			
	- Bank balances (in saving accounts) - Investments:		4,152	1,325
	Quoted sukuk certificates		6,897	4,284
	Government securities - Government of Pakistan (GoP) Ijara sukuks		78	667
	Certificates of modaraba		1,463	-
	Certificates of musharika	_	352	
		_	12,942	6,276
7	DEPOSIT AND OTHER RECEIVABLE			
	Security deposit with Central Depository Company of Pakistan Limited		100	100
	Prepaid annual listing fee	_ _	152 252	137 237
8	PAYABLE TO MCB-ARIF HABIB SAVINGS AND INVESTMENTS LIMITED - MANAGEMENT COMPANY			
	Management remuneration payable	8.1	784	376
	Sindh sales tax payable on management remuneration	8.2	102	53
	Sales load payable		25	56
	Payable against Shariah advisory fee		75	76
	Payable against allocated expenses	8.3	112	79
		_	1,098	640

- 8.1 The Management Company has charged remuneration at a rate of 10% of daily gross income subject to a minimum of 0.25% of average annual net assets and maximum of 1.5% of average annual net assets of the Fund. The remuneration is paid to the Management Company on a monthly basis in arrears.
- 8.2 During the year, Sindh Sales Tax on management fee has been charged at 13% (2016: 14%).
- 8.3 In accordance with the provisions of the NBFC Regulations, 2008 (as amended vide S.R.O 1160(I) / 2015 dated November 25, 2015), the Management Company of the Fund is entitled to reimbursement of fees and expenses in relation to registrar services, accounting, operation and valuation services related to the Fund up to a maximum of 0.1% of the average annual net assets of the Scheme or actual, whichever is less. Accordingly, with effect from November 27, 2015 the Management Company has charged expenses at the rate of 0.1% per annum of the average annual net assets of the Fund being lower than actual expenses chargeable to the Fund for the year.

9	PAYABLE TO CENTRAL DEPOSITORY COMPANY OF	Note	2017	2016
	PAKISTAN LIMITED - TRUSTEE		(Rupees	in '000)
	Trustee remuneration payable	9.1	163	133
	Sindh Sales Tax payable on trustee remuneration	9.2	21	19
			184	152

9.1 Under the provisions of the Trust Deed, the Trustee is entitled to a remuneration, to be paid monthly in arrears as per the following tariff structure. There has been no change in the tariff structure during the year

Net Assets Value (NAV)

Tariff per annum

Up to Rs 1,000 million

0.17% per annum of Net Assets

On an amount exceeding Rs 1,000 million up to Rs 5,000 million Rs 1.7 million plus 0.085% per annum of Net

Assets exceeding Rs 1,000 million

On an amount exceeding Rs. 5,000 million Rs 5.1 million plus 0.07% per annum of Net

Assets exceeding Rs 5,000 million

9.2 Sindh Sales Tax at 13% (2016: 14%) is charged on Trustee fee.

9.3 The remuneration is paid to the Trustee on a monthly basis in arrears.

10 PAYABLE TO THE SECURITIES AND EXCHANGE COMMISSION OF PAKISTAN (SECP) Note 2017 (Rupees in '000) Annual fee payable to the SECP 10.1 779 837

10.1 Under the provisions of the Non Banking Finance Companies and Notified Entities Regulations, 2008, a collective investment scheme is required to pay as annual fee to the SECP, an amount equal to 0.095 percent of the average annual net assets of the Fund.

		Note	2017	2016
11	ACCRUED EXPENSES AND OTHER LIABILITIES		(Rupees i	n '000)
	Federal excise duty and other related taxes payable on			
	management remuneration	11.1	8,639	8,639
	Federal excise duty and other related taxes payable on sales load	11.1	3,028	3,028
	Provision against Sindh Workers' Welfare Fund	11.2	1,924	-
	Provision against Workers' Welfare Fund	11.2	-	11,490
	Sale Load Payable to - MCB Bank Limited related party		22	-
	Auditors' remuneration		446	449
	Capital gain tax payable		395	287
	Sindh sales tax payable on allocated expenses		221	67
	Printing charges payable		114	115
	Others		80	100
	Withholding tax payable on dividend		-	3,222
	Zakat payable		-	403
		_	14,869	27,800

11.1 The Finance Act, 2013 enlarged the scope of Federal Excise Duty (FED) on financial services to include Asset Management Companies (AMCs) with effect from June 13, 2013. As the asset management services rendered by the Management Company of the Fund were already subject to provincial sales tax on services levied by the Sindh Revenue Board, which is being charged to the Fund, the Management Company was of the view that further levy of FED was not justified.

On September 4, 2013, a Constitutional Petition was filed in the Honourable Sindh High Court (SHC) jointly by various asset management companies, together with their representative Collective Investment Schemes through their trustees, challenging the levy of FED.

During the year ended June 30, 2017, the SHC passed an order whereby all notices, proceedings taken or pending, orders made, duty recovered or actions taken under the Federal Excise Act, 2005 in respect of the rendering or providing of services (to the extent as challenged in any relevant petition) were set aside. In response to this, the Deputy Commissioner Inland Revenue has filed a Civil Petition for leave to appeal in the Supreme Court of Pakistan which is pending adjudication.

With effect from July 1, 2016, FED on services provided or rendered by non-banking financial institutions dealing in services which are subject to provincial sales tax has been withdrawn by the Finance Act, 2016.

In view of the above, the Fund has discontinued making further provision in respect of FED on remuneration of the Management Company with effect from July 1, 2016. However, as a matter of abundant caution the provision for FED made till June 30, 2016 amounting to Rs 11.67 million (2016: Rs 11.67 million) is being retained in the financial statements of the Fund as the matter is pending before the Supreme Court of Pakistan. Had the provision for FED not been recorded in the financial statements of the Fund, the net asset value of the Fund as at June 30, 2017 would have been higher by Re 0.5952 per unit (2016: Re 1.2132 per unit).

11.2 The Finance Act, 2008 had introduced an amendment to the Workers' Welfare Fund Ordinance, 1971 (WWF Ordinance) as a result of which it was construed that all Collective Investment Schemes (CISs) / mutual funds whose income exceeded Rs 0.5 million in a tax year were brought within the scope of the WWF Ordinance, thus rendering them liable to pay contribution to WWF at the rate of two percent of their accounting or taxable income, whichever was higher. In light of this, the Mutual Funds Association of Pakistan (MUFAP) filed a constitutional petition in the Honourable Sindh High Court (SHC) challenging the applicability of WWF on CISs which is pending adjudication. Similar cases were disposed of by the Peshawar and the Lahore High Courts in which these amendments were declared unlawful and unconstitutional. However, these decisions were challenged in the Supreme Court of Pakistan.

Subsequently, the Finance Act, 2015 introduced an amendment under which CISs / mutual funds have been excluded from the definition of "industrial establishment" subject to WWF under the WWF Ordinance. Consequently, mutual funds are not subject to this levy after the introduction of this amendment which is applicable from tax year 2016. Accordingly, no further provision in respect of WWF was made with effect from July 1, 2015.

On November 10, 2016 the Supreme Court of Pakistan (SCP) has passed a judgment declaring the amendments made in the Finance Acts 2006 and 2008 pertaining to WWF as illegal citing that WWF was not in the nature of tax and could, therefore, not have been introduced through money bills. Accordingly, the aforesaid amendments have been struck down by the SCP. The Federal Board of Revenue has filed a petition in the SCP against the said judgment, which is pending hearing. While the petitions filed by the CISs on the matter are still pending before the SHC, the Mutual Funds Association of Pakistan (MUFAP) (collectively on behalf of the asset management companies and their CISs) has taken legal and tax opinions on the impact of the SCP judgement on the CISs petition before the SHC. Both legal and tax advisors consulted were of the view that the judgment has removed the 'very basis on which the demands were raised against the CISs. Therefore, there was no longer any liability against the CISs under the WWF Ordinance and that all cases pending in the SHC or lower appellate forums will now be disposed of in light of the earlier judgement of the SCP.

Furthermore, as a consequence of the 18th amendment to the Constitution of Pakistan, in May 2015 the Sindh Workers' Welfare Fund Act, 2014 (SWWF Act) had been passed by the Government of Sindh as a result of which every industrial establishment located in the Province of Sindh, the total income of which in any accounting year is not less than Rs 0.50 million, is required to pay Sindh Workers' Welfare Fund (SWWF) in respect of that year a sum equal to two percent of such income. The matter was taken up by the MUFAP with the Sindh Revenue Board (SRB) collectively on behalf of various asset management companies and their CISs whereby it was contested that mutual funds should be excluded from the ambit of the SWWF Act as these were not industrial establishments but were pass through investment vehicles and did not employ workers. The SRB held that mutual funds were included in the definition of financial institutions as per the Financial Institution (Recovery of Finances) Ordinance, 2001 and were, hence, required to register and pay SWWF under the SWWF Act. Thereafter, MUFAP has taken up the matter with the Sindh Finance Ministry to have CISs / mutual funds excluded from the applicability of SWWF.

In view of the above developments regarding the applicability of WWF and SWWF on CISs / mutual funds, MUFAP had recommended the following to all its members on January 12, 2017:

- based on legal opinion, the entire provision against WWF held by the CISs till June 30 2015, to be reversed on January 12, 2017; and

as a matter of abundant caution provision in respect of SWWF is being made on a prudent basis with effect from the date of enactment of the Sindh WWF Act, 2014 (i.e., starting from May 21, 2015).

Accordingly, on January 12, 2017 the provision for WWF was reversed and the provision for SWWF was made for the period from May 21, 2015 to January 12, 2017. Thereafter, the provision for SWWF is being made on a daily basis going forward.

The above decisions were communicated to the Securities and Exchange Commission of Pakistan (SECP) and the Pakistan Stock Exchange Limited on January 12, 2017. The SECP vide its letter dated February 1, 2017 had advised MUFAP that the adjustments relating to the above should be prospective and supported by adequate disclosures in the financial statements of the CISs / mutual funds. Accordingly, necessary adjustments in this respect were recorded in the books of the Funds on January 12, 2017.

Had the provision for SWWF not been recorded in the financial statements of the Fund, the net asset value of the Fund as at June 30, 2017 would have been higher by Re 0.0982 per unit.

12 CONTINGENIES & COMMITMENTS

There were no contingencies and commitments outstanding as at June 30, 2017 and June 30, 2016.

		201/	2010
13		(Rupees in	n '000)
	Annual audit fee	290	289
	Half yearly review fee	150	150
	Other certifications	105	141
	Sindh Sales Tax on services @ 8% / 6%	44	41
	Out of pocket expenses	42	33
		631	654

14 TOTAL EXPENSE RATIO

The total expense ratio of the Fund for the year ended June 30, 2017 is 1.42% which includes 0.3% representing Government levy, Workers' Welfare Fund and SECP fee.

15 TAXATION

The income of the Fund is exempt from income tax under clause 99 of Part I of the Second Schedule to the Income Tax Ordinance, 2001 subject to the condition that not less than ninety percent of its accounting income for the year, as reduced by capital gains, whether realised or unrealised, is distributed to the unit holders as cash dividend. Furthermore, regulation 63 of the NBFC Regulations, requires the Fund to distribute 90% of the net accounting income other than capital gains to the unit holders. The Fund is also exempt from the provisions of section 113 (minimum tax) under clause 11A of Part IV of the Second Schedule to the Income Tax Ordinance, 2001. Since the Management Company has distributed the income earned by the Fund during the year to the unit holders in the manner as explained above, no provision for taxation has been made in these financial statements.

16 TRANSACTIONS WITH RELATED PARTIES / CONNECTED PERSONS

Related parties / connected persons of the Fund include MCB-Arif Habib Savings and Investments Limited (being the Management Company) and its related entities, the Central Depository Company of Pakistan Limited (being the Trustee of the Fund), other collective investment schemes and pension schemes managed by the Management Company, any person or trust beneficially owning (directly or indirectly) ten percent or more of the capital of the Management Company or the net assets of the Fund and directors, key management personnel and officers of the Management Company.

Transactions with related parties / connected persons are in the normal course of business, at contracted rates and terms determined in accordance with market rates.

Remuneration of the Management Company and the Trustee is determined in accordance with the provisions of the NBFC Regulations, 2008 and the Trust Deed respectively.

The details of transactions carried out by the Fund with connected persons / related parties and balances with them at the year end are as follows:

16.1	Details of transactions with related parties / connected persons during the year	Note	2017 (Rupee	2016 s in '000)
	MCB-Arif Habib Savings and Investments Limited - Management Company			
	Remuneration of the Management Company (including indirect taxes)		7,370	9,311
	Allocated expense and related taxes		1,174	700
	Shariah advisory fee		900	691
	MCB Bank Limited - Parent of the Management Company			
	Profit on bank balances		58	472
	Purchase of investments having a face value of Nil (2016: Rs 100 million) for		-	100,093
	Sale of investments having a face value of Rs 150 million			
	(2016: Rs 200 million) for		151,182	203,239
	Bank charges		36	42
	Central Depository Company of Pakistan Limited - Trustee			
	Remuneration of the Trustee (including indirect taxes)		1,935	2,048
	Adamjee Life Assurance Company Limited (Amanat Fund)			
	Issue of 2,769,866 units (2016: 1,620,577 units)		286,150	165,000
	Redemption of 3,534,537 units (2016: 2,085,321 units)		366,951	215,230
	Fatima Fertilizer Company Limited Workers Gratuity Fund - Retirement Benefit Scheme of a group company			
	Issue of 112,499 units (2016: 27,377 units)		11,683	3,078
	Redemption of 178,996 units (2016: 12,785 units)		18,723	1,551
	Dividend paid		1,064	222
	Alhamra Islamic Active Allocation Fund (Plan I)			
	Issue of 13,257,628 units (2016: Nil units)		1,335,901	_
	Redemption of 7,105,644 units (2016: Nil units)		716,039	-
	Alhamra Islamic Active Allocation Fund (Plan II)			
	Issue of 495,648 units (2016: Nil units)		50,000	-
	Directors and key management personnel of the Management Company			
	Issue of 554,096 units (2016: 94,404 units)		57,508	9,631
	Redemption of 513,541 units (2016: 107,084 units)		53,725	10,949
	Dividend paid		264	189
	Mandate under Discretionary Portfolio Services			
	Issue of 1,852,711 units (2016: 9,635 units)		192,745	1,000
	Redemption of 1,437,643 units (2016: 9,635 units)		151,267	1,000
	Dividend paid		1,859	1,971
	Next Capital Limited			
	Brokerage Paid		_	3
				-

16.2 Details of balances with related parties / connected persons as at year end

MCB-Arif Habib Savings and Investments Limited - Management			
Company Management remuneration payable	8	784	376
Sindh sales tax payable on management remuneration	8	102	53
Front-end load payable	8	22	49
Sales Tax on front end load	0	3	7
Payable against Shariah advisory fee	8	75	76
Payable against allocated expenses	8	112	79
MCB Bank Limited - Parent of the Management Company			
Bank balances		6,838	185,341
Front-end load payable		22	-
Central Depository Company of Pakistan Limited - Trustee			
Trustee remuneration payable	9	163	133
Sindh Sales Tax payable on trustee remuneration	9	21	19
Security deposit	7	100	100
Adamjee Life Assurance Company Limited (Amanat Fund)			
Outstanding 119,318 units (2016: 883,989 units)	16.3	12,060	88,989
Fatima Fertilizer Company Limited Workers Gratuity Fund - Retirement			
Benefit Scheme of a group company			
Outstanding Nil units (2016: 66,497 units)	16.3	-	6,694
Directors and key management personnel of the Management Company			
Outstanding 88,426 units (2016: 47,871 units)	16.3	8,938	4,819
Mandate under Discretionary Portfolio Services			
Outstanding 748,015 units (2016: 332,947 units)	16.3	75,606	33,517
Alhamra Islamic Active Allocation Fund (Plan I)			
Outstanding 6,151,984 units (2016: Nil units)	16.3	621,815	-
Alhamra Islamic Active Allocation Fund (Plan II)			
Outstanding 495,648 units (2016: Nil units)	16.3	50,098	-

16.3 This reflects the position of related party / conneced persons status as at June 30, 2017.

17 FINANCIAL INSTRUMENTS BY CATEGORY

As at June 30, 2017, all the financial assets carried on the statement of assets and liabilities are categorised either as loans and receivables or financial assets at fair value through profit or loss. All the financial liabilities carried on the statement of assets and liabilities are categorised as financial liabilities measured at amortised cost.

			June 3	0, 2017		
Particulars	Particulars		assets 'at fair value through profit or loss'	sale	Total	
Bank balances Investments Investments Investments (12,04) 971,901 (12,04) 847,558 (12,04) 971,901 (12,04) 197,057,558 (12,04) 297,057,558 (12,04) 297,057,558 (12,04) 297,057,558 (12,04) 297,057,558 (12,04) 297,057,558 (12,04) 297,057,558 (12,04) 297,057,558 (12,04) 297,057,058 (12,04) 297,057,058 (12,04) 297,057,058 (12,04) 297,057,058 (12,04) 297,057,058 (12,04) 297,057,058 (12,04) 297,057,058 (12,04) 297,057,058 (12,04) 297,057,058 (12,04) 297,057,058 (12,04) 297,057,058 (12,04) 297,057,058 (12,04) 297,057,058 (12,04) 297,057,058 (12,04) 297,057,058 (12,04) 297,057,058 (12,04) <t< td=""><td></td><td></td><td> (Rupees</td><td>s in '000)</td><td></td></t<>			(Rupees	s in '000)		
Investments		071 001			071 001	
Popist and other receivable 12,942 100 1				-		
Deposit and other receivable 100 1.204.943 847.558 1.2052.051			· · · · · · · · ·	_		
1,204,943				_		
	24000. 4.440 0.440. 1400.			·		
Particulars Bank balances Particulars Particulars				June 30, 2017		
Payable to MCB-Arif Habib Savings and Investments Limited - Turstee Management Company 9	Particulars		fair value through profit	liabilities measured at	Total	
Payable to MCB-Arif Habib Savings and Investments Limited - Management Company Agable to Central Depository Company of Pakistan Limited - Trustee 163			(Rup	ees in '000)		
Management Company - 996 99 69 Payable to Central Depository Company of Pakistan Limited - Trustee - 163 164						
Payable to Central Depository Company of Pakistan Limited - Trustee Acrouced expenses and other liabilities 166 662 662 662 662 663 54,583 56,781 56,781 56,781 57,781 57,781 57,781 57,781 57,781 57,781 57,781 57,781 57,781 57,781 57,781 57,781 57,781 57,781 57,781						
Accrued expenses and other liabilities 662 662 54,583 54,583 54,583 54,583 56,404 56,40			-			
Advance against issuance of units 54,583 54,583 54,584 56,404 56,			-			
Particulars			-			
Particulars Loans and receivables Particulars Parti	Advance against issuance of units			· ———		
Loans and receivables Financial assets 'at fair value through profit or loss' Financial assets 'at fair value through profit or loss' Financial assets				30,404	30,404	
Loans and receivables Financial assets 'at fair value through profit or loss' Financial assets 'at fair value through profit or loss' Financial assets				0.2017		
Particulars Loans and receivables assets 'at fair value through profit or loss' Available for sale Total Financial assets Bank balances 270,361 - - 270,361 Investments - 671,180 49,480 720,606 Profit receivable 6,276 - - 6,276 Deposit and other receivable 100 - - 100 Particulars 276,737 671,180 49,480 997,397 **** The profit receivable - - - 6,276 - - 6,276 - - 6,276 - - - 6,276 - - - 6,276 - - - 6,276 -				0, 2016		
Financial assets Bank balances 270,361 - - 270,361 Investments - 671,180 49,480 720,660 Profit receivable 6,276 - - 6,276 Deposit and other receivable 100 - - 100 Particulars Liabilities 'at fair value through profit brough profit brough profit brough profit brough profits and unortised cost or loss' Total liabilities Financial liabilities Payable to MCB-Arif Habib Savings and Investments Limited - Management Company - 587 587 Payable to Central Depository Company of Pakistan Limited - Trustee - - 1,067 1,067	Particulars		assets 'at fair value through		Total	
Financial assets Bank balances 270,361 - - 270,361 Investments - 671,180 49,480 720,660 Profit receivable 6,276 - - 6,276 Deposit and other receivable 100 - - 100 Particulars Liabilities 'at fair value through profit brough profit brough profit brough profit brough profits and unortised cost or loss' Total liabilities Financial liabilities Payable to MCB-Arif Habib Savings and Investments Limited - Management Company - 587 587 Payable to Central Depository Company of Pakistan Limited - Trustee - - 1,067 1,067			(Rupee	in '000)		
Profit receivable	Financial assets		` •	,		
Profit receivable 6,276 - - 6,276 Deposit and other receivable 100 - - 100 276,737 671,180 49,480 997,397 Financial liabilities Image: Rupes in '000 Total Financial liabilities Payable to MCB-Arif Habib Savings and Investments Limited - Management Company - <td rowsp<="" td=""><td>Bank balances</td><td>270,361</td><td>-</td><td>-</td><td>270,361</td></td>	<td>Bank balances</td> <td>270,361</td> <td>-</td> <td>-</td> <td>270,361</td>	Bank balances	270,361	-	-	270,361
Deposit and other receivable $ \begin{array}{c ccccccccccccccccccccccccccccccccccc$	Investments	-	671,180	49,480	720,660	
$\frac{276,737}{671,180} \frac{49,480}{49,480} \frac{997,397}{997,397}$ $\frac{1}{1000} \frac{1}{1000} \frac{1}{1000} \frac{1}{1000} \frac{1}{1000}$ Particulars $\frac{1}{1000} \frac{1}{1000} \frac{1}{1000} \frac{1}{1000}$ Total $\frac{1}{1000} \frac{1}{1000} \frac{1}{1000}$ Financial liabilities Payable to MCB-Arif Habib Savings and Investments Limited - Management Company Payable to Central Depository Company of Pakistan Limited - Trustee $\frac{1}{1000} \frac{1}{1000} \frac{1}{1000}$ Accrued expenses and other liabilities $\frac{1}{1000} \frac{1}{1000} \frac{1}{1000}$	Profit receivable	6,276	-	-	6,276	
Particulars Particulars Liabilities 'at fair value through profit or loss' Rupees in '000) Financial liabilities Payable to MCB-Arif Habib Savings and Investments Limited - Management Company Payable to Central Depository Company of Pakistan Limited - Trustee Accrued expenses and other liabilities - 1,067 1,067	Deposit and other receivable	100	-	<u> </u>		
Particulars Liabilities 'at fair value through profit or loss' Rupes in '000 Financial liabilities Payable to MCB-Arif Habib Savings and Investments Limited - Management Company Payable to Central Depository Company of Pakistan Limited - Trustee Accrued expenses and other liabilities Liabilities 'at fair value liabilities and liabilities measured at amortised cost Rupes in '000 Rupes in '000 Forancial liabilities - 587 587 587 133 133 134		276,737	671,180	49,480	997,397	
Particulars Liabilities 'at fair value through profit or loss' Rupes in '000 Financial liabilities Payable to MCB-Arif Habib Savings and Investments Limited - Management Company Payable to Central Depository Company of Pakistan Limited - Trustee Accrued expenses and other liabilities Liabilities 'at fair value liabilities and liabilities measured at amortised cost Rupes in '000 Rupes in '000 Forancial liabilities - 587 587 587 133 133 134						
Particulars fair value through profit or loss' liabilities measured at anortised cost liabilities measured at anortised cost liabilities Financial liabilities Payable to MCB-Arif Habib Savings and Investments Limited - Management Company						
Financial liabilitiesPayable to MCB-Arif Habib Savings and Investments Limited -Management Company-587587Payable to Central Depository Company of Pakistan Limited - Trustee-133133Accrued expenses and other liabilities-1,0671,067	Particulars		fair value through profit	liabilities measured at	Total	
Financial liabilitiesPayable to MCB-Arif Habib Savings and Investments Limited -Management Company-587587Payable to Central Depository Company of Pakistan Limited - Trustee-133133Accrued expenses and other liabilities-1,0671,067			(Rupe	es in '000)		
Management Company-587587Payable to Central Depository Company of Pakistan Limited - Trustee-133133Accrued expenses and other liabilities-1,0671,067	Financial liabilities		, 1	•		
Payable to Central Depository Company of Pakistan Limited - Trustee - 133 133 Accrued expenses and other liabilities - 1,067 1,067	Payable to MCB-Arif Habib Savings and Investments Limited -					
Accrued expenses and other liabilities - 1,067 1,067	Management Company		-	587	587	
			-			
	Accrued expenses and other liabilities		-			
				1,787	1,787	

18 FINANCIAL INSTRUMENTS - FAIR VALUES AND RISK MANAGEMENT

The Fund's activities expose it to a variety of financial risks: market risk, credit risk and liquidity risk.

18.1 Market risk

Market risk is the risk that the fair value or future cash flows of a financial instrument will fluctuate because of the changes in market prices.

The Management Company manages market risk by monitoring exposure on marketable securities by following the internal risk management policies and investment guidelines approved by the Investment Committee and the regulations laid down by the Securities and Exchange Commission of Pakistan.

Market risk comprises three types of risk: currency risk, profit rate risk and price risk.

18.1.1 Currency risk

Currency risk is the risk that the fair value or future cash flows of a financial instrument will fluctuate as a result of changes in foreign exchange rates. At present, the Fund is not exposed to currency risk as all the transactions are carried out in Pakistani Rupees.

18.1.2 Profit rate risk

Profit rate risk is the risk that the fair value or future cash flows of a financial instrument will fluctuate as a result of changes in market profit rates. The profit rate profile of the Fund's profit bearing financial instruments is as follows:

	Note	2017	2016
		(Rupees in	'000)
Variable rate instrument (financial asset)			
Bank balance	4	952,302	84,241
Government securities - Government of Pakistan (GoP) Ijara sukuks	5.1.1	548,651	607,545
Quoted sukuk certificates	5.1.2	298,907	113,115
		1,799,860	804,901
Fixed rate instruments (financial assets)			
Certificates of modaraba	5.4	100,000	-
Certificates of musharika	5.5	120,000	-
		220,000	-

a) Sensitivity analysis for variable rate instrument

A reasonably possible change of 100 basis points in profit rates at the reporting date would have increased / decreased the income statement and statement of comprehensive income by Rs 17.999 million (2016: Rs 8.049 million) and consequently statement of movement in unit holders' fund would be affected by the same amount. The analysis assumes that all other variables remain constant.

b) Fair value sensitivity analysis for fixed rate instruments

A reasonably possible change of 100 basis points in profit rates at the reporting date would have increased / decreased the income statement and statement of comprehensive income by Rs 2.200 million (2016: Nil) and consequently statement of movement in unit holders' fund would be affected by the same amount. The analysis assumes that all other variables remain constant.

The composition of the Fund's investment may change over time. Accordingly, the sensitivity analysis prepared as at June 30, 2017 is not necessarily indicative of the impact on the Fund's net assets of future movements in profit rates.

Yield rate sensitivity position for on-balance sheet financial instruments is based on the earlier of contractual repricing or maturity date and for off-balance sheet financial instruments is based on settlement date.

	As at June 30, 2017					
Particulars	Effective yield / rate	Upto three months	More than three months and up to one year	More than one year	Not exposed to yield rate risk	Total
On-balance sheet financial instruments	%			(Rupees in '000) -		
Financial assets Bank balances Investments Profit receivable Deposit and other receivable	3.75% to 5.65% 5.24% to 7.89%	952,302 - - -	220,000	847,558 - -	19,599 - 12,942 100	971,901 1,067,558 12,942 100
Sub total		952,302	220,000	847,558	32,641	2,052,501
Financial liabilities Payable to MCB-Arif Habib Savings and Investments Limited - Management Company Payable to Central Depository Company of		-	-	-	996	996
Pakistan Limited - Trustee Accrued expenses and other liabilities		-	-	-	163 662	163 662
Advance against issuance of units		_	-	-	54,583	54,583
Sub total			-	-	56,404	56,404
On-balance sheet gap		952,302	220,000	847,558	(23,763)	1,996,097
Total profit rate sensitivity gap		952,302	220,000	847,558	(23,763)	1,996,097
Cumulative profit rate sensitivity gap		952,302	1,172,302	2,019,860	:	
			As at June			
		E	xposed to yield ris		Not exposed	
Particulars	Effective yield / rate	Upto three months	More than three months and up to one year	More than one year	Not exposed to yield rate risk	Total
		Upto three	More than three months and up to one year	More than one	to yield rate risk	Total
Particulars On-balance sheet financial instruments	/ rate	Upto three	More than three months and up to one year	More than one year	to yield rate risk	Total
On-balance sheet financial instruments Financial assets Bank balances Investments Profit receivable Deposit and other receivable	/ rate	Upto three months 84,241	More than three months and up to one year	More than one year (Rupees in '000) -	186,120 6,276	270,361 720,660 6,276 100
On-balance sheet financial instruments Financial assets Bank balances Investments Profit receivable Deposit and other receivable Sub total	/ rate % 4.5% to 6.95%	Upto three months	More than three months and up to one year	More than one year (Rupees in '000) -	to yield rate risk 186,120 6,276	270,361 720,660 6,276
On-balance sheet financial instruments Financial assets Bank balances Investments Profit receivable Deposit and other receivable Sub total Financial liabilities Payable to MCB-Arif Habib Savings and Investments Limited - Management Company	/ rate % 4.5% to 6.95%	Upto three months 84,241	More than three months and up to one year	More than one year (Rupees in '000) -	186,120 6,276	270,361 720,660 6,276 100
On-balance sheet financial instruments Financial assets Bank balances Investments Profit receivable Deposit and other receivable Sub total Financial liabilities Payable to MCB-Arif Habib Savings and	/ rate % 4.5% to 6.95%	Upto three months 84,241	More than three months and up to one year	More than one year (Rupees in '000) -	186,120 	270,361 720,660 6,276 100 997,397
On-balance sheet financial instruments Financial assets Bank balances Investments Profit receivable Deposit and other receivable Sub total Financial liabilities Payable to MCB-Arif Habib Savings and Investments Limited - Management Company Payable to Central Depository Company of Pakistan Limited - Trustee Accrued expenses and other liabilities	/ rate % 4.5% to 6.95%	84,241 - - - - - - - - - - - - - - - - -	More than three months and up to one year 49,480 - 49,480	More than one year (Rupees in '000) - 671,180 671,180	186,120 6,276 100 192,496 587 133 1,067	270,361 720,660 6,276 100 997,397 587 133 1,067
On-balance sheet financial instruments Financial assets Bank balances Investments Profit receivable Deposit and other receivable Sub total Financial liabilities Payable to MCB-Arif Habib Savings and Investments Limited - Management Company Payable to Central Depository Company of Pakistan Limited - Trustee Accrued expenses and other liabilities Sub Total	/ rate % 4.5% to 6.95%	84,241 	More than three months and up to one year 49,480	More than one year (Rupees in '000) - 671,180	186,120 	270,361 720,660 6,276 100 997,397 587 133 1,067 1,787
On-balance sheet financial instruments Financial assets Bank balances Investments Profit receivable Deposit and other receivable Sub total Financial liabilities Payable to MCB-Arif Habib Savings and Investments Limited - Management Company Payable to Central Depository Company of Pakistan Limited - Trustee Accrued expenses and other liabilities Sub Total On-balance sheet gap	/ rate % 4.5% to 6.95%	84,241 	More than three months and up to one year 49,480	More than one year (Rupees in '000) - 671,180 671,180	186,120 	270,361 720,660 6,276 100 997,397 587 133 1,067 1,787

18.1.3 Price risk

Price risk is the risk that the fair value or future cash flows of a financial instrument will fluctuate as a result of changes in market prices (other than those arising from profit rate risk or currency risk) whether those changes are caused by factors specific to the individual financial instrument or its issuer, or factors affecting all similar financial instruments traded in the market.

As at the reporting date, the Fund is not exposed to price risk as no equity securities are held by the Fund.

18.2 Credit risk

Credit risk represents the risk of a loss if counterparties fail to perform as contracted and arises principally from bank balances, investments, profit receivable and deposit and other receivable.

The Fund's policy is to enter into financial contracts in accordance with the internal risk management policies and investment guidelines approved by the Investment Committee. In addition, the risk is managed through assignment of credit limits and by following strict credit evaluation criteria laid down by the Management Company. The Fund does not expect to incur material credit losses on its financial assets.

18.2.1 Exposure to credit risk

The maximum exposure to credit risk as at June 30, 2017 was as follows:

	2017		2016	
	Balance as per statement of assets and liabilities	Maximum exposure	Balance as per statement of assets and liabilities	Maximum exposure
Bank balances	971,901	971,901	270,361	270,361
Investments	1,067,558	518,907	720,660	113,115
Profit receivable	12,942	12,864	6,276	5,609
Deposit and other receivable	100	100	100	100
	2,052,501	1,503,772	997,397	389,185

Difference in the balance as per the statement of assets and liabilities and maximum exposure is due to the fact that investments in Government securities of Rs 548.65 million (2016: Rs 607.54 million) including profit receivable on such government securities of Rs 0.08 million (2016: Rs 0.67 million) is not exposed to credit risk.

18.2.2 Bank balances

The Fund held bank balances at June 30, 2017 with banks having following credit ratings:

	2017			
Rating	Rupees	%	Rupees	%
AAA	11,783	1.21%	1,104	0.41%
AA+	21	0.00%	17,317	6.41%
AA-	657,874	67.69%	-	0.00%
AA	38	0.00%	37	0.01%
A+	46	0.00%	-	0.00%
A	302,139	31.10%	251,903	93.17%
	971,901	100.00%	270,361	100.00%

Above rates are on the basis of available ratings assigned by PACRA and JCR-VIS as of June 30, 2017.

18.2.3 Concentration of credit risk

Concentration of credit risk exists when changes in economic or industry factors affect the group of counterparties whose aggregate credit exposure is significant in relation to the Fund's total credit exposure. Details of the Fund's concentration of credit risk of financial instruments by economic sectors are as follows:

	2017		2016	
	Rupees	%	Rupees	%
Commercial banks	1,296,160	86.19%	270,361	70.12%
Fertilizers (investment in quoted sukuk certificates)	97,856	6.51%	113,115	29.33%
Chemicals (investment in quoted sukuk certificates)	96,792	6.44%	-	-
Central Depository Company of Pakistan Limited (security deposit)	100	0.01%	100	0.03%
Fertilizers, chemicals and commercial banks (profit receivable				
on investment in quoted sukuk certificates)	12,864	0.85%	1,992	0.52%
	1,503,772	100.00%	385,568	100.00%

All financial assets of the Fund as at June 30, 2017 are unsecured and are not impaired.

18.3 Liquidity risk

Liquidity risk is the risk that the Fund may not be able to generate sufficient cash resources to settle its obligations in full as they fall due or can only do so on terms that are materially disadvantageous to the Fund.

The Fund is exposed to redemptions of its redeemable units on a regular basis. The Fund's approach to managing liquidity is to ensure, as far as possible, that the Fund will always have sufficient liquidity to meet its liabilities when due under both normal and stressed conditions. The Fund's policy is therefore to invest the majority of its assets in short term instruments in order to maintain liquidity.

The Fund can borrow in the short term to ensure settlement. The maximum amount available to the Fund from the borrowing would be limited to fifteen percent of the net assets upto 90 days and would be secured by the assets of the Fund. The facility would bear profit at commercial rates. However, no borrowing was required to be obtained by the Fund during the current year.

In order to manage the Fund's overall liquidity, the Fund may also withhold daily redemption requests in excess of ten percent of the units in issue and such requests would be treated as redemption requests qualifying for being processed on the next business day. Such procedure would continue until the outstanding redemption requests come down to a level below ten percent of the units then in issue. The Fund did not withhold any redemptions during the year.

The table below summaries the maturity profile of the Fund's financial instruments. The analysis into relevant maturity groupings is based on the remaining period at the end of the reporting period to the contractual maturity date. However, the assets and liabilities that are receivable / payable on demand including bank balances have been included in the maturity grouping of one month.

2017	Within 1 month	1 to 3 months	3 to 12 months	1 to 5 years	Total
Financial assets			Rupees		
Bank balances	971,901				971,901
Investments	-	_	220,000	847,558	1,067,558
Profit receivable	12,942	_	-	-	12,942
Deposit and other receivable	100	_	_	_	100
T	984,943	-	220,000	847,558	2,052,501
Financial liabilities	<u> </u>		,	<u> </u>	, ,
Payable to MCB-Arif Habib Savings and Investments Limited - Management Company	996	-	-	-	996
Payable to Central Depository Company of					
Pakistan Limited - Trustee	163	-	-	-	163
Accrued expenses and other liabilities	662	-	-	-	662
Advance against issuance of units	54,583	-	-	-	54,583
	56,404	-	-	-	56,404
Net assets	928,539	_	220,000	847,558	1,996,097
	Within	1 to 3	3 to 12	1 to 5	
2016	Within 1 month	1 to 3 months	months	1 to 5 years	Total
					<u> </u>
Financial assets	1 month		months		
Financial assets Bank balances		months -	months Rupees		270,361
Financial assets Bank balances Investments	270,361		months		270,361 720,660
Financial assets Bank balances Investments Profit receivable	270,361 	months -	months Rupees		270,361 720,660 6,276
Financial assets Bank balances Investments	270,361 	49,480 - - -	months		270,361 720,660 6,276 100
Financial assets Bank balances Investments Profit receivable Deposit and other receivable	270,361 	months -	months Rupees		270,361 720,660 6,276
Financial assets Bank balances Investments Profit receivable Deposit and other receivable Financial liabilities	270,361 	49,480 - - -	months		270,361 720,660 6,276 100
Financial assets Bank balances Investments Profit receivable Deposit and other receivable Financial liabilities Payable to MCB-Arif Habib Savings and	270,361 	49,480 - - -	months		270,361 720,660 6,276 100 997,397
Financial assets Bank balances Investments Profit receivable Deposit and other receivable Financial liabilities Payable to MCB-Arif Habib Savings and Investments Limited - Management Company	270,361 	49,480 - - -	months		270,361 720,660 6,276 100
Financial assets Bank balances Investments Profit receivable Deposit and other receivable Financial liabilities Payable to MCB-Arif Habib Savings and Investments Limited - Management Company Payable to Central Depository Company of	270,361 - 6,276 100 276,737	- 49,480 - -	months		270,361 720,660 6,276 100 997,397
Financial assets Bank balances Investments Profit receivable Deposit and other receivable Financial liabilities Payable to MCB-Arif Habib Savings and Investments Limited - Management Company Payable to Central Depository Company of Pakistan Limited - Trustee	270,361 - 6,276 100 276,737 587	- 49,480 - -	months		270,361 720,660 6,276 100 997,397 587
Financial assets Bank balances Investments Profit receivable Deposit and other receivable Financial liabilities Payable to MCB-Arif Habib Savings and Investments Limited - Management Company Payable to Central Depository Company of	270,361 - 6,276 100 276,737	- 49,480 - -	months		270,361 720,660 6,276 100 997,397
Financial assets Bank balances Investments Profit receivable Deposit and other receivable Financial liabilities Payable to MCB-Arif Habib Savings and Investments Limited - Management Company Payable to Central Depository Company of Pakistan Limited - Trustee	270,361 	- 49,480 - -	months		270,361 720,660 6,276 100 997,397 587 133 1,067

18.4 FAIR VALUE MEASUREMENT

Fair value is the amount for which an asset could be exchanged, or liability can be settled, between knowledgeable willing parties in an arm's length transaction. Consequently, differences can arise between carrying values and the fair value estimates.

Underlying the definition of fair value is the presumption that the Fund is a going concern without any intention or requirement to curtail materially the scale of its operations or to undertake a transaction on adverse terms.

Fair value of investments is determined as per the policy disclosed in note 3.2.5 to these financial statements.

Fair value hierarchy

International Financial Reporting Standard 13, 'Fair Value Measurement' requires the Fund to classify assets using a fair value hierarchy that reflects the significance of the inputs used in making the measurements. The fair value hierarchy has the following levels:

- Level 1: Quoted price (unadjusted) in an active market for identical assets or liabilities that the entity can access at the measurement date;
- Level 2: Inputs other than quoted prices included within level 1 that are observable for the asset or liability, either directly (i.e. as prices) or indirectly (i.e. derived from prices);
- Level 3: Inputs for the asset or liability that are not based on observable market data (i.e. unobservable inputs).

As at June 30, 2017 and June 30, 2016, the Fund held the following assets measured at fair values:

-	As at June 30, 2017			
	Level 1	Level 2	Level 3	Total
		Rupeesii	n '000	
'At fair value through profit or loss' - held for trading				
Government securities	-	548,651	-	548,651
Quoted sukuk certificates	-	298,907	-	298,907
		As at June 3	30, 2016	
	Level 1	Level 2	Level 3	Total
		Rupeesir	n '000	
'At fair value through profit or loss' - held for trading				
Government securities	-	558,065	-	558,065
Quoted sukuk certificates	-	113,115	-	113,115
Available for sale				
Government securities	-	49,480	-	49,480

18.5 UNIT HOLDERS' FUND RISK MANAGEMENT

The Fund's objective when managing unit holders' funds is to safeguard the Fund's ability to continue as a going concern so that it can continue to provide optimum returns to its unit holders, to maintain a strong base of assets to meet unexpected losses or opportunities and to ensure reasonable safety of capital. The Fund manages its investment portfolio and other assets by monitoring return on net assets and makes adjustments to it in the light of changes in markets' conditions. The capital structure depends on the issuance and redemption of units.

The Fund has no restrictions on the subscription and redemption of units. As required under the NBFC Regulations, every open end scheme shall maintain fund size (i.e. net assets of the Fund) of Rs.100 million at all times during the life of the scheme. The Fund has maintained and complied with the requirement of minimum fund size during the current year.

In accordance with the risk management policies as stated in note 18, the Fund endeavours to invest the subscriptions received in appropriate investments while maintaining sufficient liquidity to meet redemption requests, such liquidity being augmented by short-term borrowings or disposal of investments where necessary.

19 PARTICULARS OF THE INVESTMENT COMMITTEE AND THE FUND MANAGER

Details of the members of the investment committee of the Fund are as follows:

S. No.	Name	Designation	Experience in years	Qualification
1	Muhammad Saqib Saleem	Chief Executive Officer	20	FCA & FCCA
2	Muhammad Asim	Chief Investment Officer	14	MBA & CFA
3	Awais Abdul Sattar	Senior Research Analyst	6	MBA & CFA
4	Saad Ahmed	Portfolio Manager – Fixed Income	12	MBA
5	Syed Mohammad Usama Iqbal	Manager - Fixed Income	13	MA,CFA Level I

19.1 Syed Mohammad Usama Iqbal is the Manager of the Fund. He is also managing Pakistan Income Fund.

20 TRANSACTIONS WITH BROKERS / DEALERS

List of top 10 brokers by percentage of commission charged during the year ended June 30, 2017.

S. No.	Particulars	Percentage
1	Paramount Capital Private Limited	44.59%
2	Vector Capital Private Limited	23.14%
3	Magenta Capital Limited	8.92%
4	BMA Capital Management Limited	7.21%
5	Al Hoqani Securities and Investment Corporation Private Limited	4.73%
6	JS Global Capital Limited	4.46%
7	Invest Capital Markets Limited	4.40%
8	Summit Capital Private Limited	2.55%
		100.00%

List of top 10 brokers by percentage of commission charged during the year ended June 30, 2016.

S. No.	Particulars Particulars	Percentage
1	Invest Capital Markets Limited	58.60%
2	JS Global Capital Limited	35.83%
3	Vector Capital (Private) Limited	3.48%
4	Next Capital Limited	2.09%
		100.00%

21 PATTERN OF UNIT HOLDING

		As at June 30, 2017				
Category	Number of unit holders			Percentage of total investment		
			(Rupees in '000)			
Individuals	1,465	8,777,938	887,236	44.77%		
Associated company	1	119,318	12,060	0.61%		
Retirement funds	20	1,627,173	164,467	8.30%		
Insurance companies	4	1,827,861	184,752	9.33%		
Mutual funds	2	6,647,632	671,913	33.92%		
Non Banking Finance Companies (NBFCs)	2	509,165	51,464	2.60%		
Others	7	91,499	9,248	0.47%		
	1,501	19,600,586	1,981,140	100.00%		

	As at June 30, 2016				
Category	Number of unit holders			Percentage of total investment	
			(Rupees in '000)	•	
Individuals	1,119	7,353,667	740,277	76.47%	
Associated company	1	883,987	88,989	9.19%	
Retirement funds	9	486,770	49,002	5.06%	
Insurance companies	1	726,370	73,122	7.55%	
Other companies	4	69,804	7,027	0.73%	
Trustee	2	65,761	6,620	0.68%	
Others	2	30,478	3,068	0.32%	
	1,138	9,616,837	968,105	100.00%	

22 ATTENDANCE AT THE MEETINGS OF THE BOARD OF DIRECTORS OF THE MANAGEMENT COMPANY

The 126th, 127th, 128th, 129th,130th,131st, 132nd and 133rd meeting of the Board of Directors were held on July 12, 2016, August 05, 2016, August 15, 2016, October 21, 2016, February 02, 2017, March 20, 2017, April 21, 2017 and May 12, 2017 respectively. Information in respect of attendance by the directors and other persons in the meetings is given below:

S. No.	Name		Number of meeting	Mostings not attended	
S. No.	Name	Held	Attended	Leave granted	Meetings not attended
	Directors				
1	Mian Muhammad Mansha	8	1	7	126th, 128th, 129th, 130th, 131st,
					132nd, 133rd
2	Nasim Beg	8	6	2	127th,130th
3	Salman Shah	8	7	1	126th
4	Ahmed Jahangir	8	8	-	-
5	Haroun Rashid	8	2	6	126th, 127th, 128th, 130th, 131st,
					132nd
6	Mirza Mehmood	5*	1	4	130th,131st, 132nd, 133rd
7	Mirza Qamar Beg	3*	3	-	-
8	Samad A Habib	8	5	3	128th, 129th, 131st
9	Muhammad Saqib Saleem	8	8	-	-

^{*} These directors joined the Board of Directors during the year. Therefore, the number of meetings held in respect of these directors is less than the total number of meetings held during the year

23 CORRESPONDING FIGURES

Corresponding figures have been re-classified, re-arranged or additionally incorporated in these financial statements, wherever necessary to facilitate comparison and to conform with changes in presentation in the current year. No significant rearrangements or reclassifications were made in these financial statements.

24 GENERAL

Figures have been rounded off to the nearest thousand rupees.

25 DATE OF AUTHORISATION FOR ISSUE

Chief Executive Officer

These financial statements were authorised for issue on August 04, 2017 by the Board of Directors of the Management Company.

For MCB-Arif Habib Savings and Investments Limited

(Management Company)

Chief Financial Officer

Director

PATTERN OF HOLDING AS PER REQUIREMENT OF CODE OF CORPORATE GOVERNANCE FOR THE YEAR ENDED JUNE 30, 2017

Category	No.of Unit Holders	Units
Associated Companies, undertakings and related Parties		
ADAMJEE LIFE ASSURANCE CO. LTD. AMAANAT FUND	1	119,318
Mutual Funds		
ALHAMRA ISLAMIC ACTIVE ALLOCATION FUND PLAN I	1	6,151,984
ALHAMRA ISLAMIC ACTIVE ALLOCATION PLAN II	1	495,648
Directors and their spouse (s) and minor children		
Executives	13	88,426
Public sector companies and corporations		
Banks, Development Finance Institutios, Non-Banking Finance Companies,		
Insurance Companies, Takaful, Modarbas and Pension Funds	6	2,337,026
Unitholders holding 5 percent or more Voting interest in the listed company	-	-
Others	1,479	10,408,184
	1,501	19,600,586

PATTERN OF UNITS HOLDING BY SIZE FOR THE YEAR ENDED JUNE 30, 2017

No. of Unit Holder	Unit holdings	Total Units Held
1258	1-10000	1,875,381
221	10001-100000	5,789,937
21	100001-1000000	5,783,284
1	1000001 onwards	6,151,984
1,501		19,600,586

PERFORMANCE TABLE FOR THE YEAR ENDED JUNE 30, 2017

Performance Information	2017	2016	2015	2014	2013
Total Net Assets Value – Rs. in million	1,981	968.10	1,261.06	2,054.56	2,946.49
Net Assets value per unit – Rupees	101.08	100.67	100.19	100.03	101.89
Closing Offer Price	102.79	102.71	102.24	102.09	103.45
Closing Repurchase Price	101.08	100.67	100.19	100.03	101.89
Highest offer price per unit	108.58	107.36	108.65	104.47	104.81
Lowest offer price per unit	102.43	102.24	102.08	102.02	101.64
Highest Redemption price per unit	106.77	105.23	106.47	102.37	103.24
Lowest Redemption price per unit	100.70	100.22	100.04	99.96	100.11
Distribution per unit – Rs. *	6.10	4.60	6.38	6.55	8.75
Average Annual Return - %					
One year	6.49	5.05	6.55	8.38	8.91
Two year	5.77	5.80	7.46	8.65	5.06
Three year	6.03	6.66	7.94	9.22	-
Net Income for the period – Rs. in million	51.183	36.58	63.75	182.73	217.36
Distribution made during the year – Rs. in million	42.949	32.07	61.76	182.06	220.22
Accumulated Capital Growth – Rs. in million	8.23	4.51	1.99	0.67	(2.86)
Weighted average Portfolio Duration (Days)	657	412	243	132	496

* Date of Distribution

2017	
Date	Rate
June 19, 2017	6.1

2016	
Date	Rate
June 27, 2016	4.6

2015	
Date	Rate
June 22, 2015	5.85
June 23, 2015	0.53

2013	
Date	Rate
September 27, 2012	3.14
December 26, 2012	2.15
March 26, 2013	1.57
July 04, 2013	1.89

2014		
Date	Rate	
September 27, 2013 1.83		
December 27, 2013 2.36		
March 27, 2014	2.37	

Disclaimer

The past performance is not necessarily indicative of future performance and unit prices and investments and returns may go down,